





Author for correspondence: Nate McDowell Tel: +1 505 412 7158 Email: Nate.mcdowell@pnnl.gov

Received: 6 September 2017 Accepted: 19 December 2017

Tansley review

Drivers and mechanisms of tree mortality in moist tropical forests

Nate McDowell¹, Craig D. Allen², Kristina Anderson-Teixeira^{3,4},
Paulo Brando^{5,6}, Roel Brienen⁷, Jeff Chambers⁸, Brad Christoffersen⁹,
Stuart Davies³, Chris Doughty¹⁰, Alvaro Duque¹¹, Fernando Espirito-Santo¹²,
Rosie Fisher¹³, Clarissa G. Fontes¹⁴, David Galbraith⁷, Devin Goodsman¹⁵,
Charlotte Grossiord¹⁵, Henrik Hartmann¹⁶, Jennifer Holm⁸, Daniel J.
Johnson¹⁵, Abd. Rahman Kassim¹⁷, Michael Keller^{18,19,20}, Charlie Koven⁸,
Lara Kueppers^{8,21}, Tomo'omi Kumagai²², Yadvinder Malhi²³, Sean M.
McMahon³, Maurizio Mencuccini²⁴, Patrick Meir^{25,26}, Paul Moorcroft²⁷,
Helene C. Muller-Landau²⁸, Oliver L. Phillips⁷, Thomas Powell⁸, Carlos A.
Sierra¹⁶, John Sperry²⁹, Jeff Warren³⁰, Chonggang Xu¹⁵ and Xiangtao Xu³¹

¹Pacific Northwest National Laboratory, Richland, WA 99354, USA; ²US Geological Survey, Fort Collins Science Center, New Mexico Landscapes Field Station, Los Alamos, NM 87544, USA; 3 Center for Tropical Forest Science-Forest Global Earth Observatory, Smithsonian Tropical Research Institute, Washington, DC 20036, USA; ⁴Conservation Ecology Center, Smithsonian Conservation Biology Institute, National Zoological Park, Front Royal, VA 22630, USA; 5Woods Hole Research Center, 149 Woods Hole Road, Falmouth, MA 02450, USA; ⁶Instituto de Pesquisa Ambiental de Amazonia, Lago Norte, Brasilia, Brazil; ⁷School of Geography, University of Leeds, Woodhouse Lane, Leeds, LS2 9JT, UK; ⁸Lawrence Berkeley National Laboratory, Berkeley, CA 94720, USA; ⁹Department of Biology and School of Earth, Environmental and Marine Sciences, University of Texas Rio Grande Valley, Edinburg, TX 78539, USA; 10 SICCS, Northern Arizona University, Flagstaff, AZ 86001, USA; 11 Departmento de Ciencias Forestales, Universidad Nacional de Columbia, Medellín, Columbia; ¹²Lancaster Environment Center, University of Lancaster, Lancaster, LA1 4YQ, UK; ¹³National Center for Atmospheric Research, Boulder, CO 80305, USA; ¹⁴Department of Integrative Biology, University of California at Berkeley, Berkeley, CA 94720, USA; 15 Los Alamos National Laboratory, Los Alamos, NM 87545, USA; ¹⁶Department of Biogeochemical Processes, Max Plank Institute for Biogeochemistry, 07745 Jena, Germany; ¹⁷Geoinformation Programme, Forestry and Environment Division, Forest Research Institute Malaysia, Selangor, Malaysia; 18 International Institute of Tropical Forestry, USDA Jardin Botanico Sur, 1201 Calle Ceiba, San Juan 00926, Puerto Rico; ¹⁹Embrapa Agricultural Informatics, Parque Estacao Biologica, Brasilia DF 70770, Brazil; ²⁰Jet Propulsion Laboratory, Pasadena, CA 91109, USA; ²¹Energy and Resources Group, University of California, Berkeley, CA 94720, USA; 22 Graduate School of Agricultural and Life Sciences, The University of Tokyo, 7 Chome-3-1 Hongo, Bunkyo, Tokyo 113-8654, Japan; ²³Environmental Change Institute, School of Geography and the Environment, University of Oxford, Oxford, OX1 2JD, UK; 24ICREA, CREAF, University of Barcelona, Gran Via de les Corts Catalenes, 585 08007 Barcelona, Spain; 25 Australian National University, Acton, Canberra, ACT 2601, Australia; 26 School of Geosciences, University of Edinburgh, Old College, South Bridge, Edinburgh, EH8 9YL, UK; ²⁷Harvard University, Cambridge, MA 02138, USA; ²⁸Smithsonian Tropical Research Institute, Apartado Postal, 0843-03092, Panamá, República de Panamá; ²⁹University of Utah, Salt Lake City, UT 84112, USA; 30 Oak Ridge National Laboratory, Oak Ridge, TN 37830, USA; 31 Department of Geosciences, Princeton University, Princeton, NJ 08544, USA

Contents

	Summary	852	III.	Global and regional mortality drivers and mechanisms	855
	Introduction	852	IV.	On the coupling of mortality drivers and mechanisms	859
I.	Increasing mortality rates in the Amazon Basin	854	V.	Mitigating factors that may promote future survival	859

VI. The state of ESM simulations of moist tropical tree mortality	859	Acknowledgements	863
VII. Next steps	860	ORCID	863
VIII. Conclusions	863	References	863

Summary

New Phytologist (2018) **219:** 851–869 **doi**: 10.1111/nph.15027

Key words: carbon (C) starvation, CO₂ fertilization, forest mortality, hydraulic failure, tropical forests.

Tree mortality rates appear to be increasing in moist tropical forests (MTFs) with significant carbon cycle consequences. Here, we review the state of knowledge regarding MTF tree mortality, create a conceptual framework with testable hypotheses regarding the drivers, mechanisms and interactions that may underlie increasing MTF mortality rates, and identify the next steps for improved understanding and reduced prediction. Increasing mortality rates are associated with rising temperature and vapor pressure deficit, liana abundance, drought, wind events, fire and, possibly, CO₂ fertilization-induced increases in stand thinning or acceleration of trees reaching larger, more vulnerable heights. The majority of these mortality drivers may kill trees in part through carbon starvation and hydraulic failure. The relative importance of each driver is unknown. High species diversity may buffer MTFs against large-scale mortality events, but recent and expected trends in mortality drivers give reason for concern regarding increasing mortality within MTFs. Models of tropical tree mortality are advancing the representation of hydraulics, carbon and demography, but require more empirical knowledge regarding the most common drivers and their subsequent mechanisms. We outline critical datasets and model developments required to test hypotheses regarding the underlying causes of increasing MTF mortality rates, and improve prediction of future mortality under climate change.

I. Introduction

Moist tropical forests (MTFs, see Box 1 Glossary) are the largest terrestrial carbon sink in the world (Pan *et al.*, 2011) and house the

majority of Earth's terrestrial biodiversity (Myers *et al.*, 2000; Kreft & Jetz, 2007). The spatial patterns of biomass carbon storage in MTFs are primarily driven by mortality (see Box 1 Glossary) rather than productivity (Galbraith *et al.*, 2013; Johnson *et al.*, 2016). The

Box 1 Glossary

Background mortality: also considered a fixed mortality rate (e.g. % yr⁻¹, carbon m⁻² yr⁻¹) in models and referred to as such in this article; this is the theoretically stable mortality rate under a non-changing environment.

 $Biotic \ agents: insects, fungi \ and \ other \ pathogens \ that \ attack \ and \ sometimes \ kill \ trees \ directly \ or \ by \ weakening \ them \ (e.g. \ defoliation, \ or \ rot \ impacts \ on \ wind \ resistance).$

Carbon starvation: the *process* by which limited carbon uptake (e.g. as a result of stomatal closure, shade or leaf area loss to wind damage) relative to carbon demand (e.g. growth, respiration, defense) results in a decline in carbon-driven metabolism, hydraulic repair or ability to defend against pests, and ultimately promotes mortality (McDowell *et al.*, 2011).

Earth system model (ESM): models designed to simulate the coupled influences and feedbacks of climate, land and ocean. Land surface models operate within ESMs.

Hydraulic failure: mortality via dehydration; often associated with prolonged periods of xylem conductivity loss > 60% in field studies (McDowell et al., 2013).

Lianas: woody plants that utilize free-standing hosts to support their weight as they grow into the canopy. Lianas are typically aggressive consumers of light, water and nutrients.

Moist tropical forests (MTFs): forests with mean annual precipitation > 1500 mm, including both aseasonal and seasonal precipitation regimes (e.g. with a dry season < 100 mm per month for 5 months or less; Vitousek & Sanford, 1986).

Mortality drivers: factors which, when they experience a directional change, so do mortality rates. Examples include decreasing precipitation, increasing temperature and increasing biotic attack.

Mortality mechanisms: mortality drivers cause changes in mechanisms that lead to mortality, such as altering plant structure (e.g. via windthrow, fire) or physiology (e.g. shade-induced carbon starvation, drought-induced hydraulic failure).

Mortality rate: can be defined using many units, typically % yr⁻¹ (number of trees died per number of total individuals live and dead per year), or basal area (m² basal area died per m² of total stems per year) or biomass (kg C died per kg C standing biomass per year). Corrections for biomass weighting, non-balanced plot sizes or sampling periods over time and space are often employed when calculating mortality rates from inventory data. See Supporting Information Methods S1 for equations.

climatic and ecological benefits of intact MTFs are potentially threatened by increasing tree mortality as a result of environmental and biotic changes (Phillips et al., 2009; Lewis et al., 2011; Davidson et al., 2012; Chambers et al., 2013; Erb et al., 2016). Valuable tools for the prediction of the future of MTF tree mortality are ecosystem and Earth system models (ESMs; see Box 1 Glossary; Seiler et al., 2015; Sperry & Love, 2015; Levine et al., 2016; Xu et al., 2016). These 'next-generation' models have enabled progress on mortality prediction, yet these advances have also revealed multiple questions, particularly regarding MTF tree mortality drivers and mechanisms, which must be addressed to enable accurate prediction (Powell et al., 2013; Thurner et al., 2017). Improving our understanding and model prediction is challenged in

part by the enormous variability in mortality, temporally, regionally and within sites, according to tree size and other traits (Fig. 1).

Accurate prediction of the global climate warming trajectory is challenged by non-mechanistic understanding and simulation of future MTF carbon balance as influenced by tree death (Friedlingstein *et al.*, 2006; Friend *et al.*, 2014). To address this challenge, we describe the state of knowledge of (non-harvest) MTF tree mortality drivers and their associated physiological mechanisms, and investigate the likelihood that these drivers will strengthen in the future. We use empirical and simulation evidence. Throughout this review, we generate a conceptual framework that provides testable hypotheses regarding the causes, mechanisms and interactions associated with increasing mortality rates. We briefly investigate

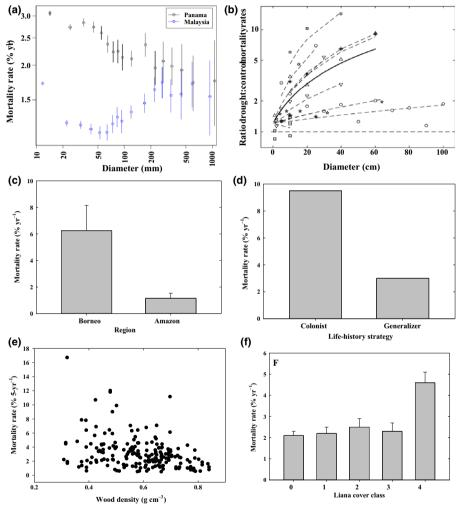


Fig. 1 Axes of variability in tropical tree mortality. (a) Mortality rate (as log(initial number) – log(number survivors))/(years)) vs stem diameter in Pasoh, Malaysia and Barro Colorado, Panama (bars are 95% confidence intervals (CIs), no major droughts during censuses); this highlights that both negative and positive mortality rates as a function of diameter can be found (data from Muller-Landau *et al.*, 2006). (b) Mortality rates (number of individuals died per number of total individuals per year; all subsequent figures use this calculation; see Box 1 Glossary and Supporting Information Methods S1 on mortality rate calculations) plotted as the ratio of mortality rate during drought relative to a control period across a range of stem diameters for 12 sites across the tropics (symbols represent different sites), showing the clear pattern of size–mortality relationships *during droughts* (data from Bennett *et al.*, 2015). (c) The mortality rates in forests in Borneo and the Amazon measured post-drought, highlighting regional differences (data from Phillips *et al.*, 2010). (d) Mortality rate vs lifehistory strategy in Barro Colorado, Panama, highlighting the role of successional strategy on long-term mortality rates (data from Condit *et al.*, 1995). (e) Mortality rate vs wood density in Barro Colorado, Panama, highlighting a significant but weak relationship (*P* < 0.05; data from Wright *et al.*, 2010). (f) Mortality rate as a function of liana cover class in Pasoh, Malaysia, highlighting the influence of lianas on mortality. Liana cover class: 0, no lianas; 1, up to 25% of the crown covered by lianas; 2, 26–50%; 3, 51–75%; 4, 76–100% (data from Wright *et al.*, 2015). All error bars are ± SE.

factors that may promote survival, and propose a path forward for both empirical and modeling work to better understand the future of MTF tree mortality. Our focus is on intact (primary or oldgrowth) forests, including aseasonal (wet) and seasonally dry forests, because of their large role in the global carbon cycle (Pan et al., 2011). We are focused on intact forests, so that we may investigate whether global drivers are associated with mortality in the absence of direct human intervention. We draw an outer boundary to our geographic scope at the dry margin at which forest fires historically occurred. Our scope includes all evidence available from the MTFs in South America, Africa and Southeast Asia. We are focused only on mortality; we do not discuss resilience and recovery rates from mortality events, although these are critical questions relative to the terrestrial carbon sink. We use evidence from the extra-tropics when a process appears to be global in nature (e.g. warming impacts on carbon balance) and when tropical evidence is scarce. This ultimately allows hypothesis generation with regard to the trends in MTF tree mortality drivers and their mechanisms.

II. Increasing mortality rates in the Amazon Basin

The mortality of individual trees within intact, old-growth forests has been increasing during recent decades in the Amazon Basin (Fig. 2; see Box 1 Glossary and Supporting Information Methods S1 for definitions of mortality rates; unless otherwise specified, the mortality rate in this article is always defined as the percentage individuals died per total number of live and dead individuals per year), having a significant impact on biomass carbon loss (Fig. S1) and net ecosystem carbon storage (Phillips & Gentry, 1994;

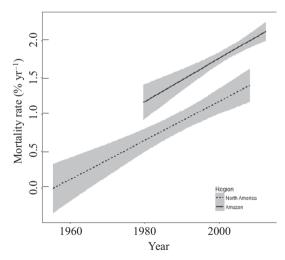


Fig. 2 Consistent increases in mortality rate (% individuals died per total number of individuals per year) across the Americas. Regression lines fitted to observations of stem mortality rate for the Amazon Basin (solid line; data from Brienen *et al.*, 2015; slope of 0.029) and for temperate and boreal North America (dashed line; average values from all five sub-regions within van Mantgem *et al.*, 2009; Peng *et al.*, 2011; slope of 0.027). Linear regressions were used for simplicity, although a case can be made for nonlinear (exponential) lines because zero intercepts on the time axis are not realistic (e.g. there is always some mortality occurring; see text). Gray shading represents the 95% confidence intervals. See Supporting Information Methods S1 and S2 for method details and for versions of this figure using different units.

Phillips et al., 2004; Brienen et al., 2015). The trends for the Amazon Basin are similar whether plotted as percentage mortality rates or biomass mortality (Figs 2, S2). These results from hundreds of plots across the Amazon are consistent with observed pulse mortality events in Southeast Asia (Phillips et al., 2010), and declines in remotely sensed indices (assumed to be correlated with canopy or whole-tree loss) of canopy biomass post-drought in the Amazon (Saatchi et al., 2013) and canopy health in the Congo attributed to drought and warming (Zhou et al., 2014). However, not all tropical forests have exhibited increasing mortality recently (in Panama; Condit et al., 2006; Meakem et al., 2017). The drivers and mechanism(s) underlying this increasing rate of tree death in some areas (but not in others) are currently unknown (Phillips & Gentry, 1994; Stephenson et al., 2011; Feldpausch et al., 2016).

At the coarsest level, increasing mortality rates in the Amazon are consistent with observed forest inventory results from old-growth boreal and temperate forests of North America (Fig. 2; Luo & Chen, 2015). Direct statistical comparison of the lines for the Amazon and for North America is precluded by many limitations (see Notes S1 for details), but the similar general trends for the two regions allow for the possibility of similar drivers and mechanisms across North and South America. The Amazon Basin has higher mortality rates than North America (Fig. 2), which may be expected based on the observed correlation between productivity and turnover at regional (Amazon, Fig. 3, and see alternative versions of Fig. 3 (Fig. S3A,B)) and global (Phillips & Gentry, 1994; Phillips et al., 2004; Stephenson & van Mantgem, 2005) scales. We note that an important question arises from Fig. 2: is the relationship of mortality rate over time non-linear or linear (our analysis of the data of Brienen et al. 2015 shows no significant difference between linear and non-linear fits (P=0.36; see Notes S1 for statistical details)). A non-linear pattern is logical because mortality never reaches zero historically; however, a continued non-linear or exponential relationship is also unsustainable. Further discussion of the implications of different statistical fits for Fig. 2 is given in Notes S1.

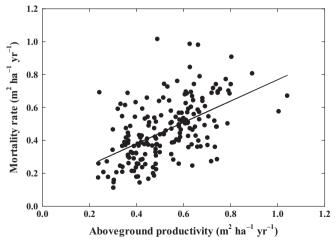


Fig. 3 Basal area mortality rate is correlated with basal area productivity across the Amazon Basin ($r^2 = 0.29$). Data from Brienen *et al.* (2015). Data represent stand dynamics as recorded for individual plots. See Supporting Information Methods S2 for details.

III. Global and regional mortality drivers and mechanisms

We review mortality drivers that are significant factors in MTFs with the objective of assessing the likelihood that they could already be increasing mortality rates (Fig. 2), and ultimately to generate testable hypotheses regarding future mortality rates, their drivers and associated mechanistic processes (Fig. 4). We draw upon empirical and simulation evidence of both historical and likely future trends in mortality drivers to aid in the generation of hypotheses with regard to the drivers of increasing mortality. In many cases, these expected trajectories are based on limited data (e.g. from the Neotropics) or inferred from uncertain climate forecasts (e.g. wind disturbance), and we have attempted to represent this uncertainty for each trajectory in Fig. 4. We review the evidence supporting and conflicting with Fig. 4 in the following sections, and include a critical assessment of the data and model limitations. We cannot rank the importance of mortality drivers because there is too little evidence (even at single sites). We focus on tropical evidence throughout our review; however, some drivers (temperature, vapor pressure deficit (VPD) and CO₂ in particular) are all rising globally, and thus we also use knowledge from the extra-tropics to fill in knowledge gaps when appropriate. Although potentially important, nutrient impacts were so poorly covered in the literature that we relegated this text to the supporting information (Notes S1).

1. Global driver – temperature and VPD

Temperature is expected to rise in tropical forests (Figs 4a, 5a–c). MTFs reside in the warmest latitudes on Earth; thus rising temperature will push them into a new temperature regime that has no current analog (Diffenbaugh & Charland, 2016). Rising temperature and VPD are forcing drivers associated with the multidecadal increases in tree mortality rates throughout the Americas (Fig. 2). VPD rises as a result of temperature rise (e.g. Trenberth et al., 2014) and because of changes in relative humidity (Fig. S4). There are multiple mechanisms by which rising temperature could cause rising mortality. First, rising temperature can drive increased respiratory carbon costs via the dependence of respiration on temperature (Clark et al., 2010) and via high-temperature impacts on photosynthetic metabolism, both exacerbating carbon starvation (see Box 1 Glossary; Fig. 4b; Galbraith et al., 2010). Second, rising temperature also causes elevated VPD (Trenberth et al., 2014), forcing greater risk of carbon starvation and hydraulic failure (see Box 1 Glossary; Fig. 4b) via greater stomatal closure and evaporative demand, respectively (McDowell & Allen, 2015). Model analyses suggest that the impacts of rising VPD on photosynthesis are substantially greater than the impacts of rising temperature per se in tropical forests (Lloyd & Farquhar, 2008). Rising temperature and VPD can cause a negative carbon balance even at relatively high soil water availability (Zhao et al., 2013). Rising temperatures and VPD may promote biotic attacks (Raffa et al., 2008), although this has not been tested in MTFs. Rising temperature and VPD are also particularly relevant in the mountainous tropics, where mountain tops may limit migration

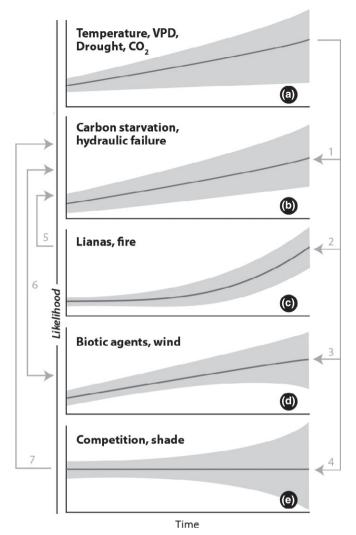


Fig. 4 A graphical summary of the literature evidence of changing mortality drivers and potential mechanisms over future conditions in moist tropical forests. Shown are the expected trends in (a) the forcing drivers of CO2, temperature and vapor pressure deficit (VPD), and associated likelihoods of (b) carbon starvation and/or hydraulic failure, (c) liana abundance and fire frequency, (d) biotic agent attack rates and destructive wind events, and (e) competition for resources including shade. See references in text that support the general trends and their associated uncertainty (represented by the gray shading). Panels (c-e) have widening uncertainty around the mean expectations because of a lack of consistent projections (e.g. wind and biotic agents) or logical feedbacks (e.g. shade is enhanced by CO2, but reduced by rising temperature and VPD, and CO2 causes both increasing shade and higher water-use efficiency), which may negate influences. The numbered gray lines denote potential interactions across panels based on the literature evidence. Rising temperature and VPD promote (1) carbon starvation and hydraulic failure, (2) liana encroachment and fires, and (3) biotic agent attack and wind events. (4) Rising CO₂ may promote competition and shade. (5) Lianas may promote carbon starvation via shade and fires may promote hydraulic failure via xylem damage. (6) Biotic agents promote carbon starvation and hydraulic failure and vice versa; wind promotes carbon starvation via canopy loss. (7) Competition and shade promote carbon starvation. Not shown are the potential long-term precipitation trends, but there is a high likelihood of continued droughts at some periodicity and frequency, which will be more severe as a result of rising temperature and VPD (a).

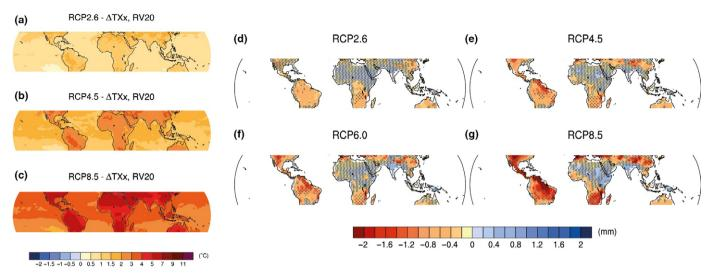


Fig. 5 Coupled-Model Intercomparison Project (5) (CMIP5) multi-model ensemble means of pan-tropical temperature and soil moisture in 2081–2100 relative to 1986–2005. (a–c) The CMIP5 multi-model median change in 20-yr return intervals of annual warm temperature extremes as simulated for 2081–2100 in RCP2.6 (top), RCP4.5 (middle) and RCP8.5 (bottom). (d–g) Change in annual mean soil moisture (mass of water in the uppermost 10 cm) (mm) for 2081–2100 relative to 1986–2005 from the CMIP5 ensemble (RCP2.6, 4.5, 6.0 and 8.5). Hatching indicates regions in which the multi-model mean change is less than one standard deviation of internal variability and where at least 90% of models agree on the sign of change. Between 22 and 35 models were used depending on the scenario. Re-printed courtesy of Collins $et\ al.$ (2013).

(Feeley *et al.*, 2011; Duque *et al.*, 2015), but also because the range of microhabitats is greater, which could provide refugia under climate change. Impacts of rising temperature and VPD on other mechanisms of mortality are described below (see Fig. 4b–e).

2. Global-regional driver - drought

Drought, i.e. precipitation decline that impacts soil moisture, is arguably the best-studied driver of MTF tree mortality. Two critical aspects of drought as a mortality driver are that it episodically occurs everywhere globally, and that the severity of drought extremes is expected to worsen under future conditions (Trenberth et al., 2014; also see 'Mitigating factors' section below and Fig. S5 for more details on precipitation forecasts). In particularly wet or anoxic soils, drying may benefit growth and survival, but, in many areas, this will result in regional increases in mortality (Phillips et al., 2010; Powell et al., 2013; Brienen et al., 2015; Doughty et al., 2015; Johnson et al., 2016; Thurner et al., 2017). Droughts happen in MTFs, particularly during El Niño events (Ropelewski & Halpert, 1987; Ronchail et al., 2002) and periods of warm North Atlantic sea surface temperatures (Marengo et al., 2011). The most consistent predictions of climate in tropical forests suggest increasing total precipitation (Gloor et al., 2013; Kitoh et al., 2013), but stronger and longer dry seasons over the next century (Boisier et al., 2015; Duffy et al., 2015; Rauscher et al., 2015; Pascale et al., 2016). As a result of atmospheric warming (and possibly lower relative humidity, see Fig. S3), these future droughts will include higher so-called baseline temperature and VPD than historically experienced by MTFs (Trenberth et al., 2014; McDowell & Allen, 2015), and represent the primary driver of the modeled soil drying pan-tropically after 2081 (Fig. 5d-g). Thus, tropical droughts will be superimposed on chronically drier soils. In the Amazon Basin, dry season length is increasing (Fu et al.,

2013), and anomalous droughts occurred in 1997, 2005, 2010 (Marengo *et al.*, 2011) and 2015. In both drought experiments and in observational datasets, the largest trees have disproportionately higher mortality rates under drought stress, with associated large impacts on carbon storage (Nepstad *et al.*, 2007; da Costa *et al.*, 2010; Bennett *et al.*, 2015; Meir *et al.*, 2015; Rowland *et al.*, 2015a; Meakem *et al.*, 2017; Fig. 1b). Drought has both positive and negative impacts on the other mortality mechanisms (Fig. 4, see text below).

Drought, temperature and VPD are expected to kill trees alone or via a combination of physiological stress and biotic attack (McDowell *et al.*, 2011). These inter-related mechanisms occur in part via carbon starvation and hydraulic failure (see Box 1 Glossary; Fig. 4b). In particular, sustained periods of severe loss of hydraulic conductivity are a strong predictor of drought mortality in temperate forests (McDowell *et al.*, 2013; Anderegg *et al.*, 2015a; Sperry & Love, 2015; Adams *et al.*, 2017), with consistent evidence from the tropics (Rowland *et al.*, 2015a). Carbohydrate status was a strong predictor of mortality in a study of tropical seedlings, with higher carbohydrate content leading to more favorable water status and longer survival (O'Brien *et al.*, 2014).

Moist tropical forests often display paradoxical autotrophic carbon cycle responses to drought. Seasonal and interannual droughts cause greater respiratory carbon loss (Metcalfe et al., 2010), lower leaf-level photosynthesis (Doughty et al., 2014), increases in mortality (Phillips et al., 2009; Brienen et al., 2015) and reduced regional carbon uptake (Gatti et al., 2014). Nonetheless, droughts sometimes result in stable growth (Doughty et al., 2015; but see Feldpausch et al., 2016 for evidence of decreasing growth) in part via increasing canopy photosynthetic capacity (Clark & Clark, 1994; Graham et al., 2003; Huete et al., 2006; Saleska et al., 2007, 2016; Brando et al., 2010), flushing of young leaves (Wu et al., 2016) and greater solar radiation (Guan et al.,

2015). This paradoxical strategy of prioritizing growth during periods of drought, presumably to compete for light, may accelerate the risk of hydraulic failure, carbon starvation or vulnerability to biotic attack (Doughty et al., 2015). Rowland et al. (2015a) found that both growth and carbohydrate concentrations of trees that survived drought were unchanged relative to control trees, suggesting that survival may either depend on the maintenance of a positive carbon balance, or vice versa, the mortality of surrounding trees promotes higher carbon balance in those that survive. Because carbon starvation and hydraulic failure can be induced or exacerbated by myriad drivers, including increases in these processes after fire (Bär et al., 2018), biotic attack (McDowell et al., 2011), and defoliation and shading (Kobe, 1997), we hypothesize that carbon starvation and/or hydraulic failure may underlie the mortality resulting from many of the drivers (Fig. 4a-e; see hypotheses descriptions below).

3. Global driver - carbon dioxide

Like rising temperature, VPD and, possibly, drought, atmospheric CO₂ is rising globally and thus is a candidate driver of the observed increasing mortality rates throughout the Americas (Fig. 2). But how could rising CO₂ cause elevated mortality rates, when it promotes increased water-use efficiency (Lloyd & Farquhar, 2008) and growth? At least two candidate explanations exist. First, at the stand level, rising CO2 may drive elevated mortality through enhanced growth, which accelerates successional dynamics by driving faster thinning via increased competition for resources (light, water, nutrients). In such a case, the suppressed trees that die experience carbon starvation, hydraulic failure or biotic attack as a result of reduced light, water and nutrients because of increased competition (i.e. the interdependent processes across panels in Fig. 4a,b,d,e). Second, rising CO₂ may allow greater growth per individual, thus accelerating the speed at which trees reach large heights, and therefore the rate at which they experience the increased risks of lightning, windthrow, dry upper canopy environments and the physiological impacts associated with large size (Nepstad et al., 2007; Bennett et al., 2015; Rowland et al., 2015a). The hypothesis that rising CO₂ may partially drive increasing mortality rates is consistent with: (1) the observed mortality rate increase (Fig. 2), (2) the relationship between mortality rate and productivity (Fig. 3), (3) the relationship between mortality and stand density (Lugo & Scatena, 1996), (4) the lag between increases in productivity (first) and mortality (second) in Amazonia (Brienen et al., 2015), (5) the observed increases in recruitment in Amazonia (Phillips et al., 2004), and (6) the consistent observation that drought-CO2 studies find little benefit of CO₂ on survival (reviewed in Allen et al., 2015; but see Liu et al., 2017 for a contrasting model-based result). For these mechanisms to be driving increased mortality, they also must be driving faster stand-level growth, but this has only been shown unambiguously for the Amazon Basin thus far (Brienen et al., 2015); we lack such tests for African and Asian forests. This idea is not new (Phillips et al., 2004; Stephenson & van Mantgem, 2005; Stephenson et al., 2011), but could be an important driver of increased mortality, and thus merits further study.

If CO₂ (via the enhanced productivity mechanism), temperature or VPD drive mortality, we can expect mortality rates to continue to increase as these drivers are expected to continue to rise (IPCC, 2014). The remaining mortality drivers discussed below are less certain at the global scale, but evidence exists for them at regional scales.

4. Regional driver - lianas

Lianas (woody vines) are much more common in tropical forests than in temperate or boreal forests (Schnitzer, 2005). Lianas reduce productivity and increase mortality of host trees (Fig. 1f; Ingwell et al., 2010; van der Heijden et al., 2015; Wright et al., 2015). The total contribution of lianas to tropical tree mortality is difficult to estimate because of the wide variation in liana abundance among tropical forests, the relatively small number of studies that have quantified liana influences on tree mortality, differences among studies that make direct comparisons difficult, and the inherent difficulties of quantifying the full impact of lianas on tree mortality. However, Wright et al. (2015) found that 64% of studies showed liana abundance to be increasing (also see Phillips et al., 2002; Schnitzer & Bongers, 2011). Lianas outcompete host trees for resources such as light, water and nutrients (Johnson et al., 2013), and thus they potentially promote both carbon starvation and the hydraulic failure of host trees. Furthermore, lianas break limbs and expose fresh wounds for infection by biotic agents. Thus, interdependent mechanisms between liana invasion, carbon starvation (e.g. shading), hydraulic failure (e.g. reduced water availability) and biotic agent attack are likely (interactions in Fig. 4b-e). Lianas may also increase the mortality rates of neighboring uninfested trees, insofar as they increase the rates of treefall – which can be lethal to smaller neighbors – whilst competing below ground for water and nutrients (Johnson et al., 2013). Liana abundance tends to increase with dry season length, land use change and increasing CO2 (Granados & Körner, 2002; Schnitzer, 2014; DeWalt et al., 2015) and thus is expected to increase in the future (Fig. 4c).

5. Regional driver - fire

Although fires in MTFs are influenced by anthropogenic ignitions, there is a significant role played by climate through drying and increasing fuels (Cochrane, 2003; Nepstad et al., 2004; Slik et al., 2010; Brando et al., 2014). Droughts increase MTF flammability by reducing understory air and fuel moisture (Ray et al., 2010) and increasing fuel accumulation from litterfall and mortality (Ray et al., 2005). As a result, forest fires occurring in tropical forests during drought years tend to be larger (Silvestrini et al., 2011; Alencar et al., 2015), more intense and kill more trees than those occurring in non-drought years (Brando et al., 2014). Several lines of evidence suggest that fire seasons in tropical forests have increased over the past few decades (Jolly et al., 2015), resulting in larger (Cochrane & Barber, 2009) and more frequent (Alencar et al., 2015) fires. MTF species have few adaptations to resist fires (Barlow et al., 2003; Brando et al., 2012), resulting in even lowintensity understory fires killing a high proportion of the forest community (Barlow et al., 2003; Cochrane & Barber, 2009; Slik

et al., 2010). Estimates of fire-induced tree mortality rates range from 5% yr⁻¹ to 90% yr⁻¹ (Barlow et al., 2003; Balch et al., 2015; Brando et al., 2016). It is likely that rising temperatures and climate extremes and decreasing surface water content (Fig. 5) are increasing forest flammability (Chen et al., 2011). Clear linkages between hydraulic failure and post-fire mortality are now established (Bär et al., 2018), suggesting again that interactions across mechanisms (in this case hydraulic failure and fire) are likely (Fig. 4b,c).

6. Regional driver - wind

Convective storms, hurricanes and typhoons that generate high winds, waterlogging and lightning cause tree mortality from individual wind-thrown trees to large blowdown patches (Lugo & Scatena, 1996; Chao et al., 2009; Chambers et al., 2013; Marra et al., 2014). Treefall clusters ranging from individual treefalls to < 10 trees per gap represented > 90% of wind-driven mortality for a central Amazon landscape (Chambers et al., 2013; consistent with Espírito-Santo et al., 2014a,b). Hurricanes and typhoons also damage forests in coastal and island forests, although these forests are adapted to these events and tend to shed leaves and even branches without complete mortality during wind events (Zimmerman et al., 1994; Yap et al., 2016). Storms are associated in some cases with waterlogging, which promotes trees tipping over. Storm-associated lightning also kills trees and damages tree crowns (Yanoviak et al., 2015), but has been little studied in MTFs, even though lightning frequencies are higher in the tropics (Christian et al., 2003). No study has yet determined whether wind-associated mortality has a latitudinal trend at the global scale, although there is a latitudinal trend in average wind speed, average wind speed declines towards the tropics (http://globalwindatlas.com/datasets. html) and equatorial regions (≤10° from the equator) rarely experience hurricanes/typhoons. Extreme storm events are expected to become stronger and more frequent with climate warming (Emanuel, 2013; IPCC, 2014, see Fig. S6), with warming-driven increases in atmospheric latent heat, indicating a shift towards more intense wind disturbance regimes in MTFs (Fig. 4d).

7. Regional driver – biotic agents

Pathogens, insects and other biotic agents contribute to tree mortality (Coley & Barone, 1996) and play a strong role in structuring tropical forests (Mangan *et al.*, 2010; Coley & Kursar, 2014). Although only rarely studied, heart rot was associated with > 50% of stems in a forest in Borneo, and may be strongly associated with susceptibility to wind events, which cause a loss of branches, stem breakage or windthrow (Heineman *et al.*, 2015). Far less is known about tropical outbreaks of biotic agents than about temperate outbreaks, leading to unclear expectations of their response to future climate (Fig. 4d), in part because of the great diversity of species that kill trees (Dyer *et al.*, 2012) and the historic focus on defoliators that often do not kill trees (Anderegg *et al.*, 2015b). However, attack by insects was greater in a drought experiment in the Amazon (Brando *et al.*, 2006) and tends to follow droughts (Anderegg *et al.*, 2015b). Biotic agents often cause

widespread tree mortality events in the temperate and boreal zones (Kautz et al., 2017), but die-offs of the magnitude observed in lowdiversity forests (Breshears et al., 2005) have not been observed in tropical forests. The largest mortality rates observed in MTFs rarely exceed 5% (Fig. S1), whereas mortality events exceeding 90% of individuals lost have occurred in the extra-tropics (Breshears et al., 2005), generally the result of a drought-facilitated insect (e.g. bark beetle) outbreak on single or multiple species. The relatively low rates of mortality in MTFs (compared with the extra-tropics) may be a result of the high species diversity and the relatively high specificity of biotic agent-host tree relationships, coupled with the asynchronous timing of outbreaks of biotic agents (Dyer et al., 2007; Coley & Kursar, 2014). Alternatively, the rate of biotic attack-driven mortality may be higher but less detectable in the tropics than in the extra-tropics. Thus, although biotic agents are clearly important mortality drivers in MTFs, their historical or expected future trends in attack rates are poorly constrained (Fig. 4d).

8. Regional driver - shading

Shading in light-limited MTFs is an expected driver of mortality (Wright et al., 2010; Rüger et al., 2011) and has been associated with carbon starvation in four species of angiosperm (Kobe, 1997). The dichotomy between the low-light environment and the highlight environment when gaps form has had a distinct impact on the evolutionary strategy of species (Richards, 1952). Slow-growing, shade-tolerant trees tend to live longer than fast-growing, shadeintolerant trees (Condit et al., 1995; Wright et al., 2010; Fig. 1d). Shading is presumed to be the dominant driver of the high mortality rates of seedlings and understory plants (Fig. 1a, Panama example); however, the mechanisms of the interactions between shade, herbivory, biotic agents and the physiological mechanisms of carbon starvation and hydraulic failure (O'Brien et al., 2014) within the ultimate mortality process is poorly known. Solar radiation is expected to increase in much of the tropics (Collins et al., 2013), and rising temperature and VPD would act to further reduce shading by inducing mortality (or lower leaf area) of competing vegetation. By contrast, the competitive dynamics that drive mortality via shading may be speeding up as a result of CO₂induced increased productivity (Brienen et al., 2015) and higher leaf area. Thus, there is large uncertainty in the trajectory of shading in the future (Fig. 4e).

9. Summary – mortality drivers

In summary, amongst the identified mortality drivers in tropical forests, most appear to be increasing in potential or frequency, and there is reasonable evidence to conclude that risks to continued increases in tree mortality within MTFs are likely. Temperature, VPD, fire, wind, biotic agents, lianas and, potentially, CO₂-induced thinning and accelerated height growth (Fig. 3) may all possibly increase under future climate change (Fig. 4). However, the lack of knowledge of the relative impacts and interactions of each process on MTF tree mortality, and inadequate evidence of their trajectories (particularly for competition), make the

determination of the relative causes of rising mortality rates (Fig. 2) a challenge both historically and in the future.

IV. On the coupling of mortality drivers and mechanisms

Mortality drivers and mortality mechanisms (see Box 1 Glossary for definitions) are coupled through a chain of events, starting from an initial forcing variable that promotes an increase in a mortality driver (e.g. rising CO₂ forces rising temperature), and the mortality driver subsequently impacting plants via structural (e.g. windthrow) or physiological (e.g. liana shading reducing photosynthesis; Fig. 4) mechanisms. An understanding of these linkages is valuable both from a fundamental knowledge perspective and for advancing mechanistic mortality simulation within newer ESMs. We have previously explained the linkage between carbon starvation, hydraulic failure, temperature, VPD and drought, and now hypothesize on how these mechanisms are tied to the other mortality drivers (Fig. 4).

Fires and wind events can destroy entire trees via simple structural breakage. For the other mortality drivers, we propose that drivers kill trees via the mechanisms of carbon starvation (and phloem failure) and hydraulic failure (see Box 1 Glossary for definitions). Carbon starvation should be promoted by increased shade from neighboring trees or lianas, and can be further exacerbated if lianas girdle the phloem. Defoliation from wind and insects promotes carbon starvation if sufficient canopy is removed, although such disturbances may need to be repeated at high frequency to sufficiently deplete stored carbohydrates (Würth et al., 2005). Biotic agents may successfully invade trees that have low carbohydrates from the carbon starvation process and low sap pressure (Lorio & Hodges, 1968). Hydraulic failure may be promoted by increased competition for soil water, such as from lianas, and fire promotes hydraulic failure in partially burned trees (Michaletz et al., 2012), thus resulting in greater death than the consumed stems alone. The carbon starvation and hydraulic failure framework has had a growing impact on ESMs (Fisher et al., 2010, 2015; McDowell et al., 2013) because it is logical and consistent with available data; however, extending it (including validation) to include the interactions with lianas, wind, fire, shade and other drivers has yet to be attempted. Whether the representation of carbon starvation and hydraulic failure associated with the myriad mortality drivers will improve model predictions over simpler empirical functions is an emergent question as we begin to uncover mechanisms.

V. Mitigating factors that may promote future survival

There are potential mitigating factors that may promote the survival of trees in MTFs which should be considered. The three most obvious mitigating factors are species diversity (Poorter *et al.*, 2015), rising CO_2 impacts on carbon and water relations (Keenan *et al.*, 2016) and the potential of increasing mean annual precipitation (Fig. S5).

Higher species richness and hence physiological traits are expected to reduce vulnerability to large-scale mortality events

(Mori et al., 2013). Empirical data from tropical forests suggest that higher diversity does beget greater resistance to drought in terms of individual mortality rates (Williamson et al., 2000; Fauset et al., 2012) and sometimes carbon storage (Poorter et al., 2015; but see Sullivan et al., 2017). The mechanisms by which diversity promotes resistance (ability to withstand change) and resilience (ability to recover) are thought to lie in the greater capacity of the forest community to tolerate new conditions as a result of a wider range of traits that enable survival (e.g. hydraulic traits that promote drought tolerance; Christoffersen et al., 2016; Powell et al., 2017). Evidence on the role of diversity in global patterns of mortality comes from a comparison of rates of drought-induced death in the moist tropics, where mortality rates (on an individual basis) are rarely above 5% in inventory plots even after droughts (Fig. S1B), and only up to 15% in drought experiments (Nepstad et al., 2007; Rowland et al., 2015a), vs the temperate zone, where mortality rates can exceed > 90% (Breshears et al., 2005; Plaut et al., 2012).

As reviewed earlier, elevated CO₂ benefits water-use efficiency (Ehleringer & Cerling, 1995; Lloyd & Farquhar, 2008), but the degree to which this results in changed growth at the individual tree level remains disputed (van der Sleen *et al.*, 2015; Brienen *et al.*, 2016). Enhanced growth should result in less risk of mortality of the trees that are rapidly growing (Chao *et al.*, 2008), as should enhanced water-use efficiency, through reduction in the risk of both hydraulic failure and carbon starvation. However, CO₂ manipulation studies that imposed drought and killed trees rarely found any effect of CO₂ on survival (all glasshouse studies; reviewed in Allen *et al.*, 2015). It remains a large question as to what is the impact of CO₂ on moist tropical tree mortality, and this introduces uncertainty into the associated drivers (Fig. 4).

Increasing mean annual precipitation may occur in some tropical regions (Fig. S5). This would act to only partially buffer the large increase in evaporative demand as a result of temperature (Fig. 5a), which would lead to significant reductions in soil moisture (Fig. 5b) based on the Coupled-Model Intercomparison Study (CMIP5, Collins *et al.*, 2013). As reviewed earlier, the occurrence of droughts that are warmer than previously will increase, and thus their impact will be more severe (Trenberth *et al.*, 2014). There is some prediction of shifts to longer drought lengths (Boisier *et al.*, 2015; Duffy *et al.*, 2015; Rauscher *et al.*, 2015; Pascale *et al.*, 2016). It should be noted that increasing precipitation, when it does occur, also results in greater shade, more soil anoxia and greater windthrow, and so it is unclear what the net benefit of increasing precipitation, if it occurs, will be on the survival of MTF trees.

VI. The state of ESM simulations of moist tropical tree mortality

ESMs are the required tool to predict moist tropical tree mortality pan-tropically. However, many ESM processes, including those relevant to mortality, draw on ecosystem- and individual plant-scale models, in part, because they provide mechanistic simulation capabilities at appropriate scales (e.g. the individual plant). As discussed above, although there is evidence of increasing likelihood of mortality drivers, we still need substantially more data on these

processes in order to understand them sufficiently to model them. As a result, many of the mortality drivers and mechanisms discussed here (Figs 1–4) are not represented in ESMs, and thus accurate simulation of the future mortality-related carbon flux requires process development. Before discussing the next steps in empirical and model developments, we briefly review the state of ESM simulations of mortality in MTFs.

Most tropical ESM projections highlight the interaction between the fertilization impacts of rising CO₂ and the deleterious impacts of increasing drought and heat stress (Cox *et al.*, 2004; Huntingford *et al.*, 2008; Fisher *et al.*, 2010; Rowland *et al.*, 2015b). However, many earlier generation ESMs simply assume a fixed mortality rate (often called background mortality, see Box 1 Glossary), leading to a growth-only-driven estimate of forest carbon fluxes and stocks (i.e. they cannot capture the trends in Fig. 2; de Almeida Castanho *et al.*, 2016; Johnson *et al.*, 2016; see table 1 within McDowell *et al.*, 2011 for a brief summary of mortality mechanisms in ESMs). This is a significant problem because ESMs must simulate mortality sufficiently well to properly predict ecosystem biomass (Galbraith *et al.*, 2013; Johnson *et al.*, 2016), particularly if mortality drivers are changing (Fig. 4).

Among the newer generation of ESMs, two representations of mortality are common. The first is the shift from one plant functional type (PFT) to another (representative of mortality and regeneration by a new type) based on climate envelopes (Sitch *et al.*, 2003). The second is the use of constant biomass residence times (see Kucharik *et al.*, 2006), which is tantamount to assuming 'senescence' mortality, in which a genetically predisposed age threshold is used. Both of these approaches risk over-simplification. Climate envelopes do not capture spatial variability, such as with different climates, species or topography, and may not be realistic in a future, warmer, higher CO₂ world. Age-driven mortality, although it may capture the statistical odds of dying from pathogen infestation, wind or lightning, is not mechanistically representative (Mencuccini *et al.*, 2005), and may thus also fail under a novel climate.

A more sophisticated, yet common, approach to simulate tree mortality in ESMs is the use of growth efficiency, in which a PFT is replaced if its stemwood growth per individual leaf area is below a threshold (McDowell *et al.*, 2011). The low growth efficiency approach is mechanistic and supported because trees that die tend to grow more slowly (per unit leaf area) than those that live (Chao *et al.*, 2008; McDowell *et al.*, 2008; Cailleret *et al.*, 2017), and because growth is intimately tied to carbon starvation (McDowell *et al.*, 2011). Furthermore, the growth efficiency approach responds to most, if not all, climate drivers that limit growth, including CO₂, light limitation, drought and VPD. Nextgeneration approaches that are under current or planned development, as well as new ideas on ESM developments that have not yet been attempted, are discussed in the ensuing sections on specific ESM development needs.

VII. Next steps

There are numerous hypotheses regarding the possibility of increasing future MTF mortality rates (e.g. continuation of trends

in Fig. 2) that revolve around the dependence of mortality process changes, and subsequent mortality rate changes, on chronic or punctuated changes in mortality drivers (Fig. 4). We outline our highest level hypotheses here:

- MTF mortality rates are increasing linearly and will continue under projected climate change (Fig. 2);
- mechanisms of mortality, e.g. lianas, fire, biotic agents, wind, competition and shade, are increasing;
- with the exception of death from direct physical destruction (e.g. windthrow or intense fire), mortality involves a cascade of impacts from a driver (Fig. 4a) through a mechanism (Fig. 4c–e) to a physiological death process (Fig. 4b);
- uncertainty can be reduced through the quantification of the primary mechanisms and processes underlying rising mortality rates in MTFs.

Many sub-hypotheses have been outlined previously and will be expanded upon below, but all revolve around the trajectories and interactions between expected drivers, their mechanisms and physiological end points (Fig. 4).

1. Observations

We do not know the relative importance of the various drivers of MTF mortality (Figs 1–4), nor do we have sufficient confidence in the trajectory of these mortality drivers in the future to make rigorous predictions (Fig. 4). Quantification of the various mortality mechanisms in MTFs is limited by a scarcity of temporal and spatial data sufficient to overcome the high signal-to-noise ratio inherent in field observations of plant mortality. Long-term and high-temporal-frequency observations (e.g. annual) at the plot level are essential to reveal the long-term spatial and temporal patterns of mortality in relation to climate dynamics. Plot networks, although challenging to run, are arguably the lowest cost, highest impact investment we could make to refine the uncertainty in MTF mortality drivers. Plot networks provide information regarding the dynamics of growth and death in response to droughts (Condit et al., 1995; Phillips et al., 2009; Anderson-Teixeira et al., 2015; Brienen et al., 2015) and, with appropriate measurements, can unveil the mechanisms driving mortality (Doughty et al., 2015). A relatively low-cost addition to inventory networks could be the assessment of the 'modes' of death (snapped, died standing, windthrow, presence of rot, etc.), the determination of the fraction of crown that is shaded (by neighbors or lianas) and dendrometer measurements before death. Plot-level work can, in some cases, include tree rings, even for tropical trees (Schöngart et al., 2006; van der Sleen et al., 2015; Brienen et al., 2016), which can provide proxy measurements of physiology preceding death (Gaylord et al., 2015). Similarly, remotely sensed data provide unparalleled spatial coverage of drought impacts, such as the long-term decline in canopy health associated with declining precipitation and increasing temperature in the Congo Basin (Zhou et al., 2014) and the sustained loss of biomass observed post-drought in the Amazon (Saatchi et al., 2013). A key step is the validation of remote sensing estimates of mortality against ground-based data, such as mortality rates, leaf area, canopy height and canopy biomass, and correlations of remotely sensed indices of dying and surviving trees at the crown

scales, e.g. using the high-resolution (< 10 m) satellite products now available (McDowell *et al.*, 2015).

2. Experiments

Cause-and-effect experiments that manipulate mortality drivers (van der Heijden et al., 2015; Meir et al., 2015) are valuable because they can reveal the mechanisms underlying mortality, and can be employed for model evaluation under novel climatic conditions. The few moist tropical drought experiments (Nepstad et al., 2007; Moser et al., 2014; Meir et al., 2015; Rowland et al., 2015a) cannot be representative of the diverse MTFs, and thus experiments replicated across a broad range of soils, topographic relief and proximity to groundwater (Nobre et al., 2011) are needed. Replication of such experiments across a wider range of sites in the moist tropics could be achieved economically if the measurement intensity was low. However, in addition to replication, some of the next-generation experiments must address the multifactorial climate changes expected in the future, e.g. low precipitation and elevated CO₂ or rising temperature (and associated rising VPD), and should push drought to extreme levels to understand acute impacts and threshold responses (Knapp et al., 2016), including mortality. Otherwise, such experiments manipulate only one of the many variables that are changing, and thus the determination of the net effects under future climate scenarios is challenged. Multifactorial and replicated experiments have not been conducted in mature tropical forests for financial, technical and logistical reasons. The most challenging aspects of manipulative experiments are their inability to control all environmental conditions, and their minimal replication relative to the hyperdiversity of tree species in MTFs.

3. ESM demographics

To allow the simulation of competition, shading, lianas and size dependence of mortality, as they may change over time (Fig. 4), ESMs should represent demographic heterogeneity in vegetation (horizontal and vertical size variation; Moorcroft *et al.*, 2001; Fisher *et al.*, 2015; Levine *et al.*, 2016). Big leaf (no demography) model simulations predict that trees fail to die (Powell *et al.*, 2013) or die more often and faster than is observed (Galbraith *et al.*, 2010; Poulter *et al.*, 2010), whereas the addition of demographic variation in size and environment results in more realistic, gradual mortality (Powell *et al.*, 2013; Levine *et al.*, 2016). Simulation of demography allows more realistic spatial heterogeneity in resource capture and loss, and thus better simulations of mortality against observations, for example, the prediction of taller trees dying in a drought experiment (Longo, 2013).

4. ESM drought, temperature, VPD and CO₂

Given that mortality is downstream of the majority of other physiological processes (assimilation, respiration, allocation), predictions are sensitive to assumptions about photosynthesis, respiration, carbon allocation and carbon storage (Fisher *et al.*, 2010), all of which are heavily influenced by plant hydraulics (Christoffersen *et al.*, 2016; see text below on hydraulic modeling limitations and

developments), and so predictions tend to be extremely divergent among models (Galbraith *et al.*, 2010; Huntingford *et al.*, 2013). To improve accuracy under non-linear changes (and complex interactions) of future drought, temperature, VPD, CO₂ and, hopefully some day, wind, fire and lianas, next-generation models are now including more realism, such as carbon starvation and hydraulic failure (Fisher *et al.*, 2010, 2015; McDowell *et al.*, 2013; Sperry *et al.*, 2016; Xu *et al.*, 2016), although evaluation in MTFs is needed. Simulation of these mortality mechanisms requires the accurate representation of water transport, xylem embolism, photosynthesis and carbon storage.

The inclusion of plant hydraulics allows more realistic simulation of mortality (McDowell et al., 2013; Anderegg et al., 2015a) and photosynthesis (Bonan et al., 2014). Thus, the simulation of plant hydraulics allows more accurate representation of both the risk of hydraulic failure and the likelihood of carbon starvation under changing climate, and of the interactions of these processes with external drivers, such as lianas, shading, biotic agents, wind and climate. Most land components of ESMs model plant response to drought as a function of the vertical profile of prescribed fine root biomass ('root fraction' in models) and soil moisture, and collapse these two profiles into a single non-dimensional ('beta') multiplier [0,1] that is applied to Ball–Berry stomatal parameters or to carbon assimilation (Sitch et al., 2003; Krinner et al., 2005; Kucharik et al., 2006; Oleson et al., 2010). Three main reasons exist as to why this approach is insufficient for modeling tropical forest hydraulic and subsequent carbon assimilation responses to reductions in moisture. First, these models poorly capture the observed experimentally induced patterns of mortality (Powell et al., 2013; Joetzjer et al., 2014), in contrast with site-specific models that include plant hydraulics (Williams et al., 1998; Fisher et al., 2006, 2007). This model-observation mismatch is caused, in part, by the 'beta' approach: because all drought responses of trees are considered to be equivalent and to share the same threshold response in the model, the model causes an all-or-nothing response to drought. Second, current approaches lack the ability to model a well-documented negative interactive effect of soil moisture and VPD (Sperry & Love, 2015; Sperry et al., 2016), which plays an important role in regulating the tree response to typical droughts. Finally, a wealth of knowledge regarding plant hydraulic traits, which govern how tropical trees transport and use water under a range of moisture conditions, has been synthesized in multiple databases that quantify inter- and intra-specific variation (Bartlett et al., 2012, 2014, 2016; Choat et al., 2012; Christoffersen et al., 2016; Gleason et al., 2016; Wolfe et al., 2016). Although the typical argument against increasing model process complexity usually states that a host of unknown parameters are introduced, the case of plant hydraulics represents the opposite: parameter central tendencies, ranges and variances are already known, but most current model structures are incapable of exploiting this information. The inclusion of biophysically based representations of water acquisition, transport and use holds great promise for increasing the realism of tropical forest drought and mortality responses (see an example approach for future ESM hydraulic development in Notes S2).

Carbon starvation is sensitive to shade, temperature, VPD and CO₂ (Fig. 4; reviewed by McDowell *et al.*, 2011), amongst other

factors. In practice, carbon starvation mortality is simulated as a response to non-structural carbohydrate stores, i.e. trees die when non-structural carbohydrate stores reach zero (Weng et al., 2015), or when carbon storage is less than leaf biomass carbon (Fisher et al., 2010), although these thresholds are arbitrary and more work is required to determine whether a universal threshold exists under field conditions (Adams et al., 2017). The accuracy of carbohydrate simulations can be high (e.g. McDowell et al., 2013), but observations of carbohydrate content at death are required to tune models to simulate mortality via carbon starvation, because the carbohydrate concentrations at death are variable (Adams et al., 2017), and because carbohydrate results vary between laboratories/ studies (Quentin et al., 2015). Furthermore, the role of carbon in mortality remains in question, and therefore carbon starvation by itself may not be the appropriate mechanism to simulate tree death (Rowland et al., 2015a), but rather an interdependence of carbon starvation and hydraulic failure, and linkages to phloem failure, may be required to improve model simulations during drought or under low light (O'Brien et al., 2014; Sevanto et al., 2014; Mencuccini et al., 2015; Adams et al., 2017).

5. ESM trait-based modeling in the diverse moist tropics

Modeling the myriad set of mortality drivers and mechanisms (Fig. 4) is challenging, as it requires the identification and incorporation of the trade-off and coordination among different traits targeted for different survival strategies (Fisher et al., 2015). This is a particularly important issue in the particularly diverse tropics, where the variety of species, and thus traits, is greatest, but is represented by only a limited number of PFTs used to model MTFs, i.e. evergreen vs deciduous trees. Next-generation models are moving towards becoming trait enabled, such that trait tradeoffs facilitate the simulation of diversity impacts on the carbon and water balance of forests (Sakschewski et al., 2016). Data to parameterize these models are becoming available at the global scale, with the discovery of quantitative relationships among plant traits (Wright et al., 2004; Christoffersen et al., 2016), the interand intra-specific and biogeographical components to their variation (Anderegg, 2015), the number of independent axes of trait variation in forest communities (Wright et al., 2007; Baraloto et al., 2010; Reich, 2014) and relationships of plant traits to tree mortality (Wright et al., 2010). For example, many parameters required for the simulation of plant hydraulics (such as pressurevolume relationships) can be estimated from traits such as wood density (Christoffersen et al., 2016). This understanding informs us as to how models can represent new and flexible PFT definitions (Pavlick et al., 2013; Verheijen et al., 2013; Harper et al., 2016; Powell et al., 2017), which is a critical prerequisite for the development of modeling capability to represent ecological sorting mediated by plant traits (i.e. trait-mediated environmental filtering sensu Sommer et al., 2014). It is important for next-generation ESMs to predict shifts in trait distributions through time (Scheiter et al., 2013) because of mounting evidence showing that key aspects of ecosystem-level properties (e.g. carbon storage, overall resilience) depend on the functional community composition (Fauset et al., 2012). A critical challenge, however, is for us to better understand

what traits, their trade-offs and their plasticity (Lloyd *et al.*, 2010) result in tolerance or susceptibility to mortality drivers (Fig. 4).

6. ESM lianas

No ESMs have yet attempted to explicitly represent lianas (Verbeeck & Kearsley, 2016). The empirical knowledge base for modeling lianas is incomplete, but our existing knowledge regarding the role of gaps, CO2 and drought on liana abundance can provide some simulation potential for liana succession. With demographic ESMs, it may be possible to simulate the succession and impacts of lianas on upper canopy trees through shading and breakage, particularly in gaps. Trait-enabled hydraulic models will be able to simulate the high rates of soil water acquisition by lianas (Johnson et al., 2013) and subsequent impacts on host tree water availability. For mortality mechanisms, lianas probably impact hydraulic failure through the drawing down of soil moisture via their high transpiration rates (Chen et al., 2015), and carbon starvation via shading (Fig. 4), but the determination of the fraction of host crown that is shaded, and impacts on water consumption, is required to inform the model mechanism.

7. ESM fire

Most ESMs include representations of fire, but the majority of these models are parameterized from limited studies in boreal and temperate regions, and their applicability to tropical systems is largely unknown (Hantson et al., 2016). Improvements in the simulation of fires for the tropical forests should focus on: (1) mechanism-scale validation of fire spread and tree mortality simulations against fire experiment data, (2) tests of how firevegetation interactions are simulated at stand to ecosystem scales, and (3) developments that focus on the landscape-scale determinants of fire durations, maximum fire extent, the geographical spread of ignition events and interactions with human activity. The latter problem, in particular, poses significant issues concerned with how to attribute patterns observed through remote sensing to variation in different processes (ignition, suppression, fragmentation), and with predictive models of interactions with human behaviors. The increasing abundance of regional and global fire remote-sensing products (Alencar et al., 2015; Bloom et al., 2015) at least allows the possibility of better landscape-scale calibration of the higher level features of such models, and more robust testing of physical models of fire spread should increase confidence in our ability to predict responses to altered climatic drivers in future scenarios.

8. ESM biotic agents

Most ESMs have not simulated biotic attacks (insects and pathogens; but see Dietze & Matthes, 2014; Landry *et al.*, 2016), but a path forward can be derived from a few key observations. Insect outbreaks often occur after droughts in the moist tropics (Anderegg *et al.*, 2015b), exhibit a correlation between host tree defense and outbreak success in both temperate (Herms & Mattson, 1992; Raffa *et al.*, 2008) and tropical (Dyer *et al.*,

2007) regions, and outbreaks (i.e. widespread attacks on one or more species) decline with increasing diversity at the global scale (Jactel & Brockerhoff, 2007). Less is known about the processes driving biotic agents, such as heart rot and root rot, but we may presume that infection by these agents is similar in physiological regulation to that of insects (see McDowell et al., 2011). Thus, an initial ESM approach could be to simulate defense (perhaps using available carbon as a surrogate) and assume (for now) that biotic agents are ubiquitous in presence. However, in addition to predisposition by plant stress, outbreaks of tropical tree-killing insects are also more likely after other types of disturbances that open the canopy and increase the abundance of light, new foliage and juvenile trees (Dyer et al., 2012), which suggests that the dynamics of canopy gap formation in demographic models may be used for outbreak initiation. Although these bottom-up controls by plant defenses and stand structure play a role in outbreaks of tropical tree-killing insects, top-down predator control appears to be particularly important in the tropics in constraining the magnitude of outbreaks (Van Bael et al., 2004). Thus, an idealized model might include a function associated with host tree defense capability, host tree abundance (Dyer et al., 2012), forest structure (Dyer et al., 2012), insect thermal optima (Goodsman et al., 2018) and top-down insect predator abundance, all influenced by environment.

9. ESM wind

Arguably the hardest ESM challenge is to downscale maximum wind speeds from atmospheric models that simulate average wind speeds over the scale of individual grid cells (e.g. Fig. S4) and are formulated using a hydrostatic approximation that prevents explicit representation of processes that generate high wind extremes. At the canopy scale, the ability to model loss of foliage, loss of major branches, snapped stems, standing dead stems or an uprooted tree is valuable for the capture of recovery processes, gap light dynamics and carbon cycling from wind mortality (Holm et al., 2017), which can be most aptly simulated in demographic models. Opportunities to further improve predictions of wind mortality lie in the representation of abiotic and biotic conditions (e.g. soil conditions, prior exposure to stress, presence of heart rot) that enhance vulnerability to wind, traits that confer susceptibility or resistance to wind and the wind fields that can topple canopy trees (Ribeiro et al., 2016).

VIII. Conclusions

Many of the drivers of MTF tree mortality appear to be increasing (Fig. 4, although with large uncertainties), and thus there is some confidence that mortality rates may increase over time. These mortality drivers may include productivity-driven thinning and increase in height growth, rising temperature and VPD, increasing frequency and severity of droughts, increasing liana competition, fire, wind disturbance and biotic attacks. The determination of the relative importance of these drivers is critical to enable mechanistic prediction of future mortality. The simulation of future tropical forest mortality under climate change is daunting because of this lack of knowledge,

coupled with the complexity of processes in hyperdiverse tropical systems. Some model mechanisms require improvement, such as the inclusion of refined hydraulics and demographics, whereas other model processes have yet to be included, such as wind, insects and liana competition. Model structures that include demographic representation and represent the diversity of physiological traits should provide a useful foundation for rapid model development, but such development must progress hand in hand with increasing empirical knowledge of the key processes that regulate tropical forest mortality under climate change.

Acknowledgements

This article is the product of the workshop 'Tropical forest mortality' held in Santa Fe, NM, USA, in 2015. The workshop and writing of the article were supported by the Next Generation Ecosystem Experiment-Tropics project, Department of Energy, Office of Science. We appreciate the valuable contributions of Dr Nate Stephenson and three anonymous reviewers.

ORCID

References

Adams HD, Zeppel MJB, Anderegg WRL, Hartmann H, Landhäusser SM, Tissue DT, Huxman TE, Hudson PJ, Franz TE, Allen CD et al. 2017. A multi-species synthesis of physiological mechanisms in drought-induced tree mortality. Nature Ecology and Evolution 1: 1285–1291.

Alencar AA, Brando PM, Asner GP, Putz FE. 2015. Landscape fragmentation, severe drought, and the new Amazon forest fire regime. *Ecological Applications* 25: 1493–1505.

Allen CD, Breshears DD, McDowell NG. 2015. On underestimation of global vulnerability to tree mortality and forest die-off from hotter drought in the Anthropocene. *Ecosphere* 6: 1–55.

de Almeida Castanho AD, Galbraith D, Zhang K, Coe MT, Costa MH, Moorcroft P. 2016. Changing Amazon biomass and the role of atmospheric CO₂ concentration, climate, and land use. *Global Biogeochemical Cycles* 30: 18-30

Anderegg WRL. 2015. Spatial and temporal variation in plant hydraulic traits and their relevance for climate change impacts on vegetation. *New Phytologist* 205: 1008–1014.

Anderegg WRL, Flint A, Huang CY, Flint L, Berry JA, Davis FW, Sperry JS, Field CB. 2015a. Tree mortality predicted from drought-induced vascular damage. Nature Geoscience 8: 367–371.

Anderegg WRL, Hicke JA, Fisher RA, Allen CD, Aukema J, Bentz B, Hood S, Lichstein JW, Macalady AK, McDowell N et al. 2015b. Tree mortality from drought, insects, and their interactions in a changing climate. New Phytologist 208: 674–683.

Anderson-Teixeira KJ, Davies SJ, Bennett AC, Gonzalez-Akre EB, Muller Landau HC, Wright SJ, Abu Salim K, Almeyda Zambrano AM, Alonso A, Baltzer JL et al. 2015. CTFS-ForestGEO: a worldwide network monitoring forests in an era of global change. Global Change Biology 21: 528–549.

Balch JK, Brando PM, Nepstad DC, Coe MT, Silvério D, Massad TJ, Davidson EA, Lefebvre P, Oliveira-Santos C, Rocha W et al. 2015. The susceptibility of southeastern Amazon forests to fire: insights from a large-scale burn experiment. BioScience 65: 893–905.

- Bär A, Nardini A, Mayr S. 2018. Post-fire effects on xylem hydraulics of *Picea abies*, *Pinus sylvestris*, and *Fagus sylvatica*. *New Phytologist* 217: 1484–1493.
- Baraloto C, Timothy Paine CE, Poorter L, Beauchene J, Bonal D, Domenach A-M, Hérault B, Patiño S, Roggy J-C, Chave J. 2010. Decoupled leaf and stem economics in rain forest trees. *Ecology Letters* 13: 1338–1347.
- Barlow J, Lagan BO, Peres CA. 2003. Morphological correlates of fire-induced tree mortality in a central Amazonian forest. *Journal of Tropical Ecology* 19: 291–299.
- Bartlett MK, Klein T, Jansen S, Choat B, Sack L. 2016. The correlations and sequence of plant stomatal, hydraulic, and wilting responses to drought. *Proceedings of the National Academy of Sciences, USA* 113: 13098–13103.
- Bartlett MK, Scoffoni C, Sack L. 2012. The determinants of leaf turgor loss point and prediction of drought tolerance of species and biomes: a global meta-analysis. *Ecology Letters* 15: 393–405.
- Bartlett MK, Zhang Y, Kreidler N, Sun S, Ardy R, Cao K, Sack L. 2014. Global analysis of plasticity in turgor loss point, a key drought tolerance trait. *Ecology Letters* 17: 1580–1590.
- Bennett AC, McDowell NG, Allen CD, Anderson-Teixeira KJ. 2015. Larger trees suffer most during drought in forests worldwide. *Nature Plants* 1: 15139.
- Bloom AA, Worden J, Jiang Z, Worden H, Kurosu T, Frankenberg C, Schimel D. 2015. Remote-sensing constraints on South America fire traits by Bayesian fusion of atmospheric and surface data. *Geophysical Research Letters* 42: 1268–1274.
- Boisier JP, Ciais P, Ducharne A, Guimberteau M. 2015. Projected strengthening of Amazonian dry season by constrained climate model simulations. *Nature Climate Change* 5: 656–660.
- Bonan GB, Williams M, Fisher RA, Oleson KW. 2014. Modeling stomatal conductance in the earth system: linking leaf water-use efficiency and water transport along the soil–plant–atmosphere continuum. Geoscientific Model Development 7: 2193–2222.
- Brando PM, Balch JK, Nepstad DC, Morton DC, Putz FE, Coe MT, Silvério D, Macedo MN, Davidson EA, Nóbrega CC et al. 2014. Abrupt increases in Amazonian tree mortality due to drought–fire interactions. Proceedings of the National Academy of Sciences, USA 111: 6347–6352.
- Brando PM, Goetz SJ, Baccini A, Nepstad DC, Beck PS, Christman MC. 2010. Seasonal and interannual variability of climate and vegetation indices across the Amazon. Proceedings of the National Academy of Sciences, USA 107: 14685–14690.
- Brando PM, Nepstad DC, Balch JK, Bolker B, Christman MC, Coe M, Putz FE. 2012. Fire-induced tree mortality in a neotropical forest: the roles of bark traits, tree size, wood density and fire behavior. *Global Change Biology* 18: 630–641.
- Brando PM, Oliveria-Santos C, Rocha W, Cury R, Coe MT. 2016. Effects of experimental fuel additions on fire intensity and severity: unexpected carbon resilience of a neotropical forest. *Global Change Biology* 22: 2516–2525.
- Brando P, Ray D, Nepstad D, Cardinot G, Curran LM, Oliveira R. 2006. Effects of partial throughfall exclusion on the phenology of *Coussarea racemosa* (Rubiaceae) in an east-central Amazon rainforest. *Oecologia* 150: 181–189.
- Breshears DD, Cobb NS, Rich PM, Price KP, Allen CD, Balice RG, Romme WH, Kastens JH, Floyd ML, Belnap J et al. 2005. Regional vegetation die-off in response to global-change-type drought. Proceedings of the National Academy of Sciences, USA 102: 15144–15148.
- Brienen RJ, Phillips OL, Feldpausch TR, Gloor E, Baker TR, Lloyd J, Lopez-Gonzalez G, Monteagudo-Mendoza A, Malhi Y, Lewis SL *et al.* 2015. Long-term decline of the Amazon carbon sink. *Nature* 519: 344–348.
- Brienen RJW, Schöngart J, Zuidema PA. 2016. Tree rings in the tropics: insights into the ecology and climate sensitivity of tropical trees. *Tropical Tree Physiology* 6: 439–461.
- Cailleret M, Jansen S, Robert EMR, Desoto L, Aakala T, Antos JA, Beikircher B, Bigler C, Bugmann H, Caccianiga M et al. 2017. A synthesis of radial growth patterns preceding tree mortality. Global Change Biology 23: 1675–1690.
- Chambers JQ, Negron-Juarez RI, Marra DM, Di Vittorio A, Tews J, Roberts D, Ribeiro GH, Trumbore SE, Higuchi N. 2013. The steady-state mosaic of disturbance and succession across an old-growth Central Amazon forest landscape. *Proceedings of the National Academy of Sciences, USA* 110: 3949–3954.
- Chao KJ, Phillips OL, Gloor E, Monteagudo A, Torres-Lezama A, Vásquez Martínez R. 2008. Growth and wood density predict tree mortality in Amazon forests. *Journal of Ecology* 96: 281–292.
- Chao KJ, Phillips OL, Monteagudo A, Torres-Lezama A, Vásquez Martínez R. 2009. How do trees die? Mode of death in northern Amazonia. *Journal of Vegetation Science* 20: 260–268.

- Chen YJ, Cao K-F, Schnitzer SA, Fan Z-X, Zhang J-L, Bongers F. 2015. Water-use advantage for lianas over trees in tropical seasonal forests. *New Phytologist* 205: 128–136.
- Chen Y, Randerson JT, Morton DC, DeFries RS, Collatz GJ, Kasibhatla PS, Giglio L, Jin Y, Marlier ME. 2011. Forecasting fire season severity in South America using sea surface temperature anomalies. *Science* 334: 787–791.
- Choat B, Jansen S, Brodribb TJ, Cochard H, Delzon S, Bhaskar R, Bucci SJ, Feild TS, Gleason SM, Hacke UG et al. 2012. Global convergence in the vulnerability of forests to drought. Nature 491: 752–755.
- Christian HJ, Blakeslee RJ, Boccippio DJ, Boeck WL, Buechler DE, Driscoll KT, Goodman SJ, Hall JM, Koshak WJ, Mach DM et al. 2003. Global frequency and distribution of lightning as observed from space by the Optical Transient Detector. Journal of Geophysical Research 108: ACL 4-1-ACL 4-15.
- Christoffersen BO, Gloor M, Fauset S, Fyllas NM, Galbraith DR, Baker TR, Kruijt B, Rowland L, Fisher RA, Binks OJ et al. 2016. Linking hydraulic traits to tropical forest function in a size-structured and trait-driven model (TFS v.1-Hydro). Geoscientific Model Development 9: 4227–4255.
- Clark DA, Clark DB. 1994. Climate-induced annual variation in canopy tree growth in a Costa Rican tropical rain forest. *Journal of Ecology* 82: 865–872.
- Clark DB, Clark DA, Oberbauer SF. 2010. Annual wood production in a tropical rain forest in NE Costa Rica linked to climatic variation but not to increasing CO₂. *Global Change Biology* 16: 747–759.
- Cochrane MA. 2003. Fire science for rainforests. Nature 421: 913-919.
- Cochrane MA, Barber CP. 2009. Climate change, human land use and future fires in the Amazon. *Global Change Biology* 15: 601–612.
- Coley PD, Barone JA. 1996. Herbivory and plant defenses in tropical forests. Annual Review of Ecology and Systematics 27: 305–335.
- Coley PD, Kursar TA. 2014. Is the high diversity in tropical forests driven by the interactions between plants and their pests? *Science* 343: 35–36.
- Collins M, Knutti R, Arblaster J, Dufresne J-L, Fichelet T, Friedlingstein P, Gao X, Gutowski WJ, Johns T, Krinner G et al. 2013. Long-term climate change: projections, commitments, and irreversibility. In: Stocker TF, Qin D, Plattner G-K, Tignor M, Allen SK, Boschung J, Nauels A, Xia Y, Bex V, Midgley PM, eds. Climate change 2013: the physical science basis. Contribution of Working Group I to the Fifth Assessment Report of the Intergovernmental Panel on Climate Change.

 Cambridge, UK and New York, NY, USA: Cambridge University Press, 1029–1136.
- Condit R, Ashton P, Bunyavejchewin S, Dattaraja HS, Davies S, Esufali S, Ewango C, Foster R, Gunatilleke I, Gunatilleke CVS et al. 2006. The importance of demographic niches to tree diversity. Science 313: 98–101.
- Condit R, Hubbell SP, Foster RB. 1995. Mortality rates of 205 neotropical tree and shrub species and the impact of a severe drought. *Ecological Monographs* 65: 419–439.
- da Costa ACL, Galbraith D, Almeida S, Portela BTT, da Costa M, de Athaydes Silva Junior J, Braga AP, de Gonçalves PHL, de Oliveira AAR, Fisher R *et al.* **2010.** Effect of 7 yr of experimental drought on vegetation dynamics and biomass storage of an eastern Amazonian rainforest. *New Phytologist* **187**: 579–591.
- Cox PM, Betts RA, Collins M, Harris PP, Huntingford C, Jones CD. 2004.
 Amazonian forest dieback under climate-carbon cycle projections for the 21st century. Theoretical and Applied Climatology 78: 137–156.
- Davidson EA, de Araújo AC, Artaxo P, Balch JK, Brown IF, Bustamante MMC, Coe MT, DeFries RS, Keller M, Longo M et al. 2012. The Amazon basin in transition. Nature 481: 321–328.
- DeWalt SJ, Schnitzer SA, Alves LF, Bongers F, Burnham RJ, Cai Z, Carson WP, Chave J, Chuyong GB, Costa FRC et al. 2015. Biogeographical patterns of liana abundance and diversity. In: Schnitzer SA, Bongers F, Burnham RJ, Francis E, eds. Ecology of lianas. Oxford, UK: Wiley Blackwell, 131–146.
- Dietze MC, Matthes JH. 2014. A general ecophysiological framework for modelling the impact of pests and pathogens on forest ecosystems. *Ecology Letters* 17: 1418–1426.
- Diffenbaugh NS, Charland A. 2016. Probability of emergence of novel temperature regimes at different levels of cumulative carbon emissions. *Frontiers in Ecology and Environment* 14: 418–423.
- Doughty CE, Malhi Y, Araujo-Murakami A, Metcalfe DB, Silva-Espejo JE, Arroyo L, Heredia JP, Pardo-Toledo E, Mendizabal LM, Rojas-Landivar VD *et al.* 2014. Allocation trade-offs dominate the response of tropical forest growth to seasonal and interannual drought. *Ecology* 95: 2192–2201.

- Doughty CE, Metcalfe DB, Girardin CA, Amézquita FF, Cabrera DG, Huasco WH, Silva-Espejo JE, Araujo-Murakami A, da Costa MC, Rocha W et al. 2015. Drought impact on forest carbon dynamics and fluxes in Amazonia. *Nature* 519: 78–82.
- Duffy PB, Brando P, Asner GP, Field CB. 2015. Projections of future meteorological drought and wet periods in the Amazon. Proceedings of the National Academy of Sciences, USA 112: 13172–13177.
- Duque A, Stevenson P, Feeley K. 2015. Thermophilization of adult and juvenile tree communities in the northern tropical Andes. *Proceedings of the National Academy of Sciences, USA* 112: 10744–10749.
- Dyer LA, Carson WP, Leigh EG Jr. 2012. Insect outbreaks in tropical forests: patterns, mechanisms, and consequences. *Insect Outbreaks Revisited* 10: 219–245.
- Dyer LA, Singer MS, Lill JT, Stireman JO, Gentry GL, Marquis RJ, Ricklefs RE, Greeney HF, Wagner DL, Morais HC *et al.* 2007. Host specificity of Lepidoptera in tropical and temperate forests. *Nature* 448: 696–699.
- Ehleringer JR, Cerling TE. 1995. Atmospheric CO_2 and the ratio of intercellular to ambient CO_2 concentrations in plants. *Tree Physiology* 15: 105–111.
- Emanuel KA. 2013. Downscaling CMIP5 climate models shows increased tropical cyclone activity over the 21st century. Proceedings of the National Academy of Sciences, USA 110: 12219–12224.
- Erb K-H, Fetzel T, Plutzar C, Kastner T, Lauk C, Mayer A, Niedertscheider M, Körner C, Haberl H. 2016. Biomass turnover time in terrestrial ecosystems halved by land use. *Nature Geoscience* 9: 674–678.
- Espírito-Santo FD, Gloor M, Keller M, Malhi Y, Saatchi S, Nelson B, Junior RC, Pereira C, Lloyd J, Frolking S et al. 2014a. Size and frequency of natural forest disturbances and the Amazon forest carbon balance. Nature Communications 5: 3434.
- Espírito-Santo FD, Keller MM, Linder E, Oliveira Junior RC, Pereira C, Oliveira CG. 2014b. Gap formation and carbon cycling in the Brazilian Amazon: measurement using high-resolution optical remote sensing and studies in large forest plots. *Plant Ecology & Diversity* 7: 305–318.
- Fauset S, Baker TR, Lewis SL, Feldpausch TR, Affum-Baffoe K, Foli EG, Hamer KC, Swaine MD, Etienne R. 2012. Drought-induced shifts in the floristic and functional composition of tropical forests in Ghana. *Ecology Letters* 15: 1120–1129.
- Feeley KJ, Davies JS, Perez R, Hubbell SP, Foster RB. 2011. Directional changes in the species composition of a tropical forest. *Ecology* 92: 871–882.
- Feldpausch TR, Phillips OL, Brienen RJ, Gloor E, Lloyd J, Lopez-Gonzalez G, Monteagudo-Mendoza A, Malhi Y, Alarcón A, Álvarez Dávila E et al. 2016. Amazon forest response to repeated droughts. Global Biogeochemical Cycles 30: 964–982.
- Fisher R, McDowell NG, Purves D, Moorcroft P, Sitch S, Cox P, Huntingford C, Meir P, Woodward FI. 2010. Assessing uncertainties in a second-generation dynamic vegetation model due to ecological scale limitations. *New Phytologist* 187: 666–681.
- Fisher RA, Muszala S, Verteinstein M, Xu C, McDowell NG, Koven C, Knox R, Holm J, Spessa A, Rogers BM *et al.* 2015. Taking off the training wheels: the properties of a dynamic vegetation model without climate envelopes. *Geoscientific Model Development* 8: 3593–3619.
- Fisher RA, Williams M, da Costa AL, Malhi Y, da Costa RF, Almeida S, Meir P. 2007. The response of an Eastern Amazonian rain forest to drought stress: results and modelling analyses from a throughfall exclusion experiment. *Global Change Biology* 13: 2361–2378.
- Fisher RA, Williams M, Do Vale RL, Da Costa AL, Meir P. 2006. Evidence from Amazonian forests is consistent with isohydric control of leaf water potential. *Plant, Cell & Environment* 29: 151–165.
- Friedlingstein P, Cox P, Betts R, Bopp L, Von Bloh W, Brovkin V, Cadule P, Doney S, Eby M, Fung I *et al.* 2006. Climate–carbon cycle feedback analysis: results from the C⁴MIP model intercomparison. *Journal of Climate* 19: 3337–3353.
- Friend AD, Lucht W, Rademacher TT, Keribin R, Betts R, Cadule P, Ciais P, Clark DB, Dankers R, Falloon PD et al. 2014. Carbon residence time dominates uncertainty in terrestrial vegetation responses to future climate and atmospheric CO₂. Proceedings of the National Academy of Sciences, USA 111: 3280–3285.
- Fu R, Yin L, Li W, Arias PA, Dickinson RE, Huang L, Chakraborty S, Fernandes K, Liebmann B, Fisher R *et al.* 2013. Increased dry-season length over southern

- Amazonia in recent decades and its implication for future climate projection. *Proceedings of the National Academy of Sciences, USA* **110**: 18110–18115.
- Galbraith D, Levy PE, Sitch S, Huntingford C, Cox P, Williams M, Meir P. 2010. Multiple mechanisms of Amazonian forest biomass losses in three dynamic global vegetation models under climate change. *New Phytologist* 187: 647–665.
- Galbraith D, Malhi Y, Affum-Baffoe K, Castanho ADA, Doughty CE, Fisher RA, Lewis SL, Peh KSH, Phillips OL, Quesada CA et al. 2013. Residence times of woody biomass in tropical forests. Plant Ecology & Diversity 6: 139–157.
- Gatti LV, Gloor M, Miller JB, Doughty CE, Malhi Y, Domingues LG, Basso LS, Martinewski A, Correia CS, Borges VF et al. 2014. Drought sensitivity of Amazonian carbon balance revealed by atmospheric measurements. Nature 506: 76–80.
- Gaylord ML, Kolb TE, McDowell NG. 2015. Mechanisms of piñon pine mortality after severe drought: a retrospective study of mature trees. *Tree Physiology* 35: 806– 816.
- Gleason SM, Westoby M, Jansen S, Choat B, Hacke UG, Pratt RB, Bhaskar R, Brodribb TJ, Bucci SJ, Cao K-F et al. 2016. Weak tradeoff between xylem safety and xylem-specific hydraulic efficiency across the world's woody plant species. New Phytologist 209: 123–136.
- Gloor M, Brienen RJW, Galbraight D, Feldpausch TR, Schöngart J, Guyot J-L, Espinoza JC, Lloyd J, Phillips OL. 2013. Intensification of the Amazon hydrological cycle over the last two decades. *Geophysical Research Letters* 40: 1729–1733.
- Goodsman D, Aukema B, McDowell NG, Middleton RS, Xu C. 2018.
 Incorporating variability in simulations of seasonally forced phenology using integral projection models. *Ecology and Evolution* 8: 162–175.
- Graham EA, Mulkey SS, Kitajima K, Phillips NG, Wright SJ. 2003. Cloud cover limits net CO₂ uptake and growth of a rainforest tree during tropical rainy seasons. *Proceedings of the National Academy of Sciences, USA* 100: 572–576.
- Granados J, Körner C. 2002. In deep shade, elevated CO₂ increases the vigor of tropical climbing plants. Global Change Biology 8: 1109–1117.
- Guan K, Pan M, Li H, Wolf A, Wu J, Medvigy D, Caylor KK, Sheffield J, Wood EF, Malhi Y et al. 2015. Photosynthetic seasonality of global tropical forests constrained by hydroclimate. Nature Geoscience 8: 284–289.
- Hantson S, Arneth A, Harrison SP, Kelley DI, Prentice IC, Rabin SS, Archibald S, Mouillot F, Arnold SR, Artaxo P *et al.* 2016. The status and challenge of global fire modelling. *Biogeosciences* 13: 3359–3375.
- Harper AB, Cox PM, Friedlingstein P, Wiltshire AJ, Jones CD, Sitch S, Mercado LM, Groenendijk M, Robertson E, Kattge J et al. 2016. Improved representation of plant functional types and physiology in the Joint UK Land Environment Simulator (JULES v4.2) using plant trait information. Geoscientific Model Development 9: 2415–2440.
- van der Heijden GM, Powers JS, Schnitzer SA. 2015. Lianas reduce carbon accumulation and storage in tropical forests. *Proceedings of the National Academy of Sciences*, USA 112: 13267–13271.
- Heineman KD, Russo SE, Baillie IC, Mamit JD, Chai PP, Chai L, Hindley EW, Lau BT, Tan S, Ashton PS. 2015. Influence of tree size, taxonomy, and edaphic conditions on heart rot in mixed-dipterocarp Bornean rainforests: implications for aboveground biomass estimates. *Biogeosciences Discussions* 12: 6821–6861.
- Herms DA, Mattson WJ. 1992. The dilemma of plants: to grow or defend. Quarterly Review of Biology 1: 283–335.
- Holm JA, Van Bloem SJ, Larocque GR, Shugart HH. 2017. Shifts in biomass and productivity for a subtropical dry forest in response to simulated elevated hurricane disturbances. *Environmental Research Letters* 12: 025007.
- Huete AR, Didan K, Shimabukuro YE, Ratana P, Saleska SR, Hutyra LR, Yang W, Nemani RR, Myneni R. 2006. Amazon rainforests green-up with sunlight in dry season. Geophysical Research Letters 33: L06405.
- Huntingford C, Fisher RA, Mercado L, Booth BB, Sitch S, Harris PP, Cox PM, Jones CD, Betts RA, Malhi Y et al. 2008. Towards quantifying uncertainty in predictions of Amazon 'dieback'. Philosophical Transactions of the Royal Society of London B: Biological Sciences 363: 1857–1864.
- Huntingford C, Zelazowski P, Galbraith D, Mercado LM, Sitch S, Fisher RA, Lomas M, Walker AP, Jones CD, Booth BB *et al.* 2013. Simulated resilience of tropical rainforests to CO₂-induced climate change. *Nature Geoscience* 6: 268–273.
- Ingwell LL, Joseph Wright S, Becklund KK, Hubbell SP, Schnitzer SA. 2010. The impact of lianas on 10 years of tree growth and mortality on Barro Colorado Island, Panama. *Journal of Ecology* 98: 879–887.

- IPCC. 2014. Climate change 2014: impacts, adaptation, and vulnerability. IPCC Working Group II Contribution to AR5. Cambridge, UK and New York, USA: Cambridge University Press.
- Jactel H, Brockerhoff EG. 2007. Tree diversity reduces herbivory by forest insects. Ecology Letters 10: 835–848.
- Joetzjer E, Delire C, Douville H, Ciais P, Decharme B, Fisher R, Christoffersen B, Calvet JC, da Costa AC, Ferreira LV et al. 2014. Predicting the response of the Amazon rainforest to persistent drought conditions under current and future climates: a major challenge for global land surface models. Geoscientific Model Development 7: 2933–2950.
- Johnson DM, Domec JC, Woodruff DR, McCulloh KA, Meinzer FC. 2013. Contrasting hydraulic strategies in two tropical lianas and their host trees. American Journal of Botany 100: 374–383.
- Johnson MO, Galbraith D, Gloor M, De Deurwaerder H, Guimberteau M, Rammig A, Thonicke K, Verbeeck H, von Randow C, Monteagudo A et al. 2016. Variation in stem mortality rates determines patterns of above-ground biomass in Amazonian forests: implications for dynamic global vegetation models. Global Change Biology 22: 3996–4013.
- Jolly WM, Cochrane MA, Freeborn PH, Holden ZA, Brown TJ, Williamson GJ, Bowman DM. 2015. Climate-induced variations in global wildfire danger from 1979 to 2013. *Nature Communications* 6: 7537.
- Kautz M, Meddens AJ, Hall RJ, Arneth A. 2017. Biotic disturbances in Northern Hemisphere forests – a synthesis of recent data, uncertainties and implications for forest monitoring and modelling. Global Ecology and Biogeography 26: 533–552.
- Keenan TF, Prentice IC, Canadell JG, Williams CA, Wang H, Raupach M, Collatz GJ. 2016. Recent pause in the growth rate of atmospheric CO₂ due to enhanced terrestrial carbon uptake. *Nature Communications* 7: 13428.
- Kitoh A, Endo H, Kumar KK, Cavalcanti IFA, Goswami P, Zhou T. 2013.
 Monsoons in a changing world: a regional perspective in a global context. *Journal of Geophysical Research: Atmospheres* 118: 3053–3065.
- Knapp AK, Avolio ML, Beier C, Carroll CJ, Collins SL, Dukes JS, Fraser LH, Griffin-Nolan RJ, Hoover DL, Jentsch A et al. 2016. Pushing precipitation to the extremes in distributed experiments: recommendations for simulating wet and dry years. Global Change Biology 23: 1774–1782.
- Kobe RK. 1997. Carbohydrate allocation to storage as a basis of interspecific variation in sapling survivorship and growth. Oikos 80: 226–233.
- Kreft H, Jetz W. 2007. Global patterns and determinants of vascular plant diversity. Proceedings of the National Academy of Sciences, USA 104: 5925–5930.
- Krinner G, Viovy N, de Noblet-Ducoudre N, Ogee J, Polcher J, Friedlingstein P, Ciais P, Sitch S, Prentice IC. 2005. A dynamic global vegetation model for studies of the coupled atmosphere–biosphere system. Global Biogeochemical Cycles 19: GB1015
- Kucharik CJ, Barford CC, Maayar ME, Wofsy SC, Monson RK, Baldocchi DD. 2006. A multiyear evaluation of a Dynamic Global Vegetation Model at three AmeriFlux forest sites: vegetation structure, phenology, soil temperature, and CO₂ and H₂O vapor exchange. *Ecological Modelling* 196: 1–31.
- Landry JS, Price DT, Ramankutty N, Parrott L, Matthews HD. 2016.
 Implementation of a Marauding Insect Module (MIM, version 1.0) in the Integrated BIosphere Simulator (IBIS, version 2.6b4) dynamic vegetation-land surface model. Geoscientific Model Development 9: 1243–1261.
- Levine NM, Zhang K, Longo M, Baccini A, Phillips OL, Lewis SL, Alvarez-Dávila E, de Andrade ACS, Brienen RJ, Erwin TL et al. 2016. Ecosystem heterogeneity determines the ecological resilience of the Amazon to climate change. Proceedings of the National Academy of Sciences, USA 113: 793–797.
- Lewis SL, Brando PM, Phillips OL, van der Heijden GM, Nepstad D. 2011. The 2010 Amazon drought. Science 331: 554.
- Liu Y, Parolari AJ, Kumar M, Huang CW, Katul GG, Porporato A. 2017.
 Increasing atmospheric humidity and CO₂ concentration alleviate forest mortality risk. Proceedings of the National Academy of Sciences, USA 114: 9918–9923.
- Lloyd J, Farquhar GD. 2008. Effects of rising temperatures and [CO₂] on the physiology of tropical forest trees. *Philosophical Transactions of the Royal Society B: Biological Sciences* 363: 1811–1817.
- Lloyd J, Patiño S, Paiva RQ, Nardoto GB, Quesada CA, Santos AJB, Baker TR, Brand WA, Hilke I, Gielmann H et al. 2010. Optimisation of photosynthetic carbon gain and within-canopy gradients of associated foliar traits for Amazon forest trees. Biogeosciences 7: 1833–1859.

- Longo M. 2013. Amazon forest response to changes in rainfall regime: results from an individual-based dynamic vegetation model. PhD thesis, Harvard University, Cambridge, MA, USA.
- Lorio PL, Hodges JD. 1968. Oleoresin exudation pressure and relative water content of inner bark as indicators of moisture stress in loblolly pines. *Forest Science* 14: 392–398.
- Lugo AE, Scatena FN. 1996. Background and catastrophic tree mortality in tropical moist, wet, and rain forests. *Biotropica* 1: 585–599.
- Luo Y, Chen HYH. 2015. Climate-change associated tree mortality increases without decreasing water availability. *Ecology Letters* 18: 1207–1215.
- Mangan SA, Schnitzer SA, Herre EA, Mack KM, Valencia MC, Sanchez EI, Bever JD. 2010. Negative plant–soil feedback predicts tree-species relative abundance in a tropical forest. *Nature* 466: 752–755.
- van Mantgem PJ, Stephenson NL, Byrne JC, Daniels LD, Franklin JF, Fulé PZ, Harmon ME, Larson AJ, Smith JM, Taylor AH *et al.* 2009. Widespread increase of tree mortality rates in the western United States. *Science* 323: 521–524.
- Marengo JA, Tomasella J, Alves LM, Soares WR, Rodriguez DA. 2011. The drought of 2010 in the context of historical droughts in the Amazon region. Geophysical Research Letters 38: L12703.
- Marra DM, Chambers JQ, Higuchi N, Trumbore SE, Ribeiro GH, Dos Santos J, Negron-Juarez RI, Reu B, Wirth C. 2014. Large-scale wind disturbances promote tree diversity in a Central Amazon forest. *PLoS ONE* 9: e103711.
- McDowell NG, Allen C. 2015. Darcy's law predicts widespread forest loss due to climate warming. *Nature Climate Change* 5: 669–672.
- McDowell NG, Beerling D, Breshears D, Fisher R, Raffa K, Stitt M. 2011.

 Interdependence of mechanisms underlying climate-driven vegetation mortality.

 Trends in Ecology and Evolution 26: 523–532.
- McDowell NG, Coops NC, Beck PSA, Chambers JQ, Gangodagamage C, Hicke JA, Huang C, Kennedy R, Krofcheck DJ, Litvak M *et al.* 2015. Global satellite monitoring of vegetation disturbances. *Trends in Plant Science* 20: 114–123.
- McDowell NG, Fisher RA, Xu C, Domec JC, Hölttä T, Mackay DS, Sperry JS, Boutz A, Dickman L, Gehres N *et al.* 2013. Evaluating theories of drought-induced vegetation mortality using a multi-model-experiment framework. *New Phytologist* 200: 304–321.
- McDowell NG, Pockman W, Allen C, Breshears D, Cobb N, Kolb T, Plaut J, Sperry J, West A, Williams D *et al.* 2008. Mechanisms of plant survival and mortality during drought: why do some plants survive while others succumb? *New Phytologist* 178: 719–739.
- Meakem V, Tepley AJ, Gonzalez-Akre EB, Herrmann V, Muller-Landau HC, Wright SJ, Hubbell SP, Condit R, Anderson-Teixeira KJ. 2017. Role of tree size in Panamanian tropical forest carbon cycling and water deficit responses. *New Phytologist.* doi: 10.1111/nph.14633.
- Meir P, Wood TE, Galbraith DR, Brando PM, Da Costa ACL, Rowland L, Ferreira LV. 2015. Threshold responses to soil moisture deficit by trees and soil in tropical rain forests: insights from field experiments. *BioScience* 65: 882–892.
- Mencuccini M, Martínez-Vilalta J, Vanderklein D, Hamid HA, Korakaki E, Lee S, Michiels B. 2005. Size-mediated ageing reduces vigour in trees. *Ecology Letters* 8: 1183–1190.
- Mencuccini M, Minunno F, Salmon Y, Martinez-Vilalta J, Holtta T. 2015.
 Coordination of physiological traits involved in drought-induced mortality of woody plants. *New Phytologist* 208: 396–409.
- Metcalfe DB, Meir P, Aragão LE, Lobo-do-Vale R, Galbraith D, Fisher RA, Chaves MM, Maroco JP, da Costa AC, de Almeida SS *et al.* 2010. Shifts in plant respiration and carbon use efficiency at a large-scale drought experiment in the eastern Amazon. *New Phytologist* 187: 608–621.
- Michaletz ST, Johnson EA, Tyree MT. 2012. Moving beyond the cambium necrosis hypothesis of post-fire tree mortality: cavitation and deformation of xylem in forest fires. *New Phytologist* 194: 254–263.
- Moorcroft PR, Hurtt GC, Pacala SW. 2001. A method for scaling vegetation dynamics: the ecosystem demography model (ED). *Ecological Monographs* 71: 557–586
- Mori AS, Furukawa T, Sasaki T. 2013. Response diversity determines the resilience of ecosystems to environmental change. *Biological Reviews* 88: 349– 364.
- Moser G, Schuldt B, Hertel D, Horna V, Coners H, Barus H, Leuschner C. 2014. Replicated throughfall exclusion experiment in an Indonesian perhumid

- rainforest: wood production, litter fall and fine root growth under simulated drought. *Global Change Biology* **20**: 1481–1497.
- Muller-Landau HC, Condit RS, Chave J, Thomas SC, Bohlman SA,
 Bunyavejchewin S, Davies S, Foster R, Gunatilleke S, Gunatilleke N et al. 2006.
 Testing metabolic ecology theory for allometric scaling of tree size, growth and mortality in tropical forests. Ecology Letters 9: 575–588.
- Myers N, Mittermeier RA, Mittermeier CG, da Fonseca GAB, Kent J. 2000. Biodiversity hotspots for conservation priorities. *Nature* 403: 853–858.
- Nepstad D, Lefebvre P, da Silva UL. 2004. Amazon drought and its implications for forest flammability and tree growth: a basin-wide analysis. *Global Change Biology* 10: 704–717.
- Nepstad DC, Tohver IM, Ray D, Moutinho P, Cardinot G. 2007. Mortality of large trees and lianas following experimental drought in an Amazon forest. *Ecology* 88: 2259–2269.
- Nobre A, Cuartas LA, Hodnett M, Rennó CD, Rodrigues G, Silveira A, Waterloo M, Saleska S. 2011. Height Above the Nearest Drainage a hydrologically relevant new terrain model. *Journal of Hydrology* 404: 13–29.
- O'Brien MJ, Leuzinger S, Philipson CD, Tay J, Hector A. 2014. Drought survival of tropical tree seedlings enhanced by non-structural carbohydrate levels. *Nature Climate Change* 4: 710–714.
- Oleson KW, Lawrence DM, Bonan GB, Flanner MG, Kluzek E, Lawrence PJ, Levis S, Swenson SC, Thornton PE, Ai A et al. 2010. *Technical description of version 4.0 of the Community Land Model (CLM)*. Boulder, CO, USA: National Center for Atmospheric Research.
- Pan Y, Birdsey RA, Fang J, Houghton R, Kauppi PE, Kurz WA, Phillips OL, Shvidenko A, Lewis SL, Canadell JG et al. 2011. A large and persistent carbon sink in the world's forests. Science 333: 988–993.
- Pascale S, Lucarini V, Feng X, Porporato A, ul Hasson S. 2016. Projected changes of rainfall seasonality and dry spells in a high greenhouse gas emissions scenario. *Climate Dynamics* 46: 1331–1350.
- Pavlick R, Drewry DT, Bohn K, Reu B, Kleidon A. 2013. The Jena Diversity-Dynamic Global Vegetation Model (JeDi-DGVM): a diverse approach to representing terrestrial biogeography and biogeochemistry based on plant functional trade-offs. *Biogeosciences* 10: 4137–4177.
- Peng C, Ma Z, Lei X, Zhu Q, Chen H, Wang W, Liu S, Li W, Fang X, Zhou X. 2011. A drought-induced pervasive increase in tree mortality across Canada's boreal forests. *Nature Climate Change* 1: 467–471.
- Phillips OL, Aragão LE, Lewis SL, Fisher JB, Lloyd J, López-González G, Malhi Y, Monteagudo A, Peacock J, Quesada CA et al. 2009. Drought sensitivity of the Amazon rainforest. Science 323: 1344–1347.
- Phillips OL, Baker TR, Arroyo L, Higuchi N, Killeen TJ, Laurance WF, Lewis SL, Lloyd J, Malhi Y, Monteagudo A et al. 2004. Pattern and process in Amazon tree turnover, 1976–2001. Philosophical Transactions of the Royal Society B: Biological Sciences 359: 381–407.
- Phillips OL, Gentry AH. 1994. Increasing turnover through time in tropical forests. Science 263: 954–958.
- Phillips OL, Martínez RV, Arroyo L, Baker TR, Killeen T, Lewis SL, Malhi Y, Mendoza AM, Neill D, Vargas PN et al. 2002. Increasing dominance of large lianas in Amazonian forests. Nature 418: 770–774.
- Phillips OL, Van Der Heijden G, Lewis SL, López-González G, Aragão LE, Lloyd J, Malhi Y, Monteagudo A, Almeida S, Dávila EA et al. 2010. Drought-mortality relationships for tropical forests. New Phytologist 187: 631–646.
- Plaut JE, Yepez EA, Hill J, Pangle R, Sperry JS, Pockman WT, McDowell NG. 2012. Hydraulic limits on water use under experimental drought in a piñonjuniper woodland. *Plant, Cell & Environment* 35: 1601–1617.
- Poorter L, van der Sande MT, Thompson J, Arets EJMM, Alarcón A, Álvarez-Sánchez J, Ascarrunz N, Balvanera P, Barajas-Guzmán G, Boit A et al. 2015. Diversity enhances carbon storage in tropical forests. Global Ecology and Biogeography 24: 1314–1328.
- Poulter B, Hattermann F, Hawkins E, Zaehle S, Sitch S, Restrepo-Coupe N, Heyder U, Cramer W. 2010. Robust dynamics of Amazon dieback to climate change with perturbed ecosystem model parameters. *Global Change Biology* 16: 2476–2495.
- Powell TL, Galbraith DR, Christoffersen BO, Harper A, Imbuzeiro H, Rowland L, Almeida S, Brando PM, Costa AC, Costa MH et al. 2013. Confronting model

- predictions of carbon fluxes with measurements of Amazon forests subjected to experimental drought. *New Phytologist* **200**: 350–365.
- Powell TL, Wheeler JK, de Oliveira AAR, da Costa ACL, Saleska SR, Meir P, Moorcroft PR. 2017. Differences in xylem cavitation resistance and leaf hydraulic traits explain differences in drought tolerance among mature Amazon rainforest trees. Global Change Biology 23: 4280–4293.
- Quentin AG, Pinkard EA, Ryan MG, Tissue DT, Baggett LS, Adams HD, Maillard P, Marchand J, Landhäusser SM, Lacointe A et al. 2015. Nonstructural carbohydrates in woody plants compared among laboratories. Tree Physiology 35: 1146–1165.
- Raffa KF, Aukema BH, Bentz BJ, Carroll AL, Hicke JA, Turner MG, Romme WH. 2008. Cross-scale drivers of natural disturbances prone to anthropogenic amplification: the dynamics of bark beetle eruptions. *BioScience* 58: 501–517.
- Rauscher SA, Jiang X, Steiner A, Williams AP, Cai DM, McDowell NG. 2015. Sea surface temperature warming patterns and future vegetation change. *Journal of Climate* 28: 7943–7961.
- Ray D, Nepstad D, Brando P. 2010. Predicting moisture dynamics of fine understory fuels in a moist tropical rainforest system: results of a pilot study undertaken to identify proxy variables useful for rating fire danger. *New Phytologist* 187: 720–732
- Ray D, Nepstad D, Moutinho P. 2005. Micrometeorological and canopy controls of fire susceptibility in a forested Amazon landscape. *Ecological Applications* 15: 1664–1678.
- Reich PB. 2014. The world-wide 'fast–slow' plant economics spectrum: a traits manifesto. *Journal of Ecology* 102: 275–301.
- Ribeiro GH, Chambers JQ, Peterson CJ, Trumbore SE, Marra DM, Wirth C, Cannon JB, Négron-Juárez RI, Lima AJ, de Paula EV et al. 2016. Mechanical vulnerability and resistance to snapping and uprooting for Central Amazon tree species. Forest Ecology and Management 380: 1–10.
- Richards PW. 1952. The tropical rain forest, an ecological study. New York, NY: Cambridge University Press.
- Ronchail J, Cochonneau G, Molinier M, Guyot J-L, De Miranda Chaves AG, Guimarães V, de Oliveira E. 2002. Interannual rainfall variability in the Amazon basin and sea-surface temperatures in the equatorial Pacific and the tropical Atlantic Oceans. *International Journal of Climatology* 22: 1663–1686
- Ropelewski CF, Halpert MS. 1987. Global and regional scale precipitation patterns associated with the El Niño/Southern Oscillation. *Monthly Weather Review* 115: 1606–1626
- Rowland L, da Costa ACL, Galbraith DR, Oliveira RS, Binks OJ, Oliveira AAR, Pullen AM, Doughty CE, Metcalfe DB, Vasconcelos SS et al. 2015a. Death from drought in tropical forests is triggered by hydraulics not carbon starvation. *Nature* 528: 119–122.
- Rowland L, Harper A, Christoffersen BO, Galbraith DR, Imbuzeiro HMA, Powell TL, Doughty C, Levine NM, Malhi Y, Saleska SR et al. 2015b. Modelling climate change responses in tropical forests: similar productivity estimates across five models, but different mechanisms and responses. Geoscientific Model Development 8: 1097–1110.
- Rüger N, Huth A, Hubbell SP, Condit R. 2011. Determinants of mortality across a tropical lowland rainforest community. *Oikos* 120: 1047–1056.
- Saatchi S, Asefi-Najafabady S, Malhi Y, Aragão LE, Anderson LO, Myneni RB, Nemani R. 2013. Persistent effects of a severe drought on Amazonian forest canopy. Proceedings of the National Academy of Sciences, USA 110: 565–570.
- Sakschewski B, von Bloh W, Boit A, Poorter L, Pena-Claros M, Heinke J, Joshi J, Thonicke K. 2016. Resilience of Amazon forests emerges from plant trait diversity. *Nature Climate Change* 6: 1032–1036.
- Saleska SR, Didan K, Huete AR, da Rocha HR. 2007. Amazon forests green-up during 2005 drought. Science 318: 612.
- Saleska SR, Wu J, Guan K, Araujo AC, Huete A, Nobre AD, Restrepo-Coupe N. 2016. Dry-season greening of Amazon forests. *Nature* 531: E4–E5.
- Scheiter S, Langan L, Higgins SI. 2013. Next-generation dynamic global vegetation models: learning from community ecology. *New Phytologist* 198: 957–969.
- Schnitzer SA. 2005. A mechanistic explanation for global patterns of liana abundance and distribution. *American Naturalist* 166: 262–276.

- Schnitzer SA. 2014. Increasing liana abundance in Neotropical forests: causes and consequences. *Ecology of Lianas* 2014: 451–564.
- Schnitzer SA, Bongers F. 2011. Increasing liana abundance and biomass in tropical forests: emerging patterns and putative mechanisms. *Ecology Letters* 14: 397–406.
- Schöngart J, Orthmann B, Hennenberg KJ, Porembski S, Worbes M. 2006.

 Climate–growth relationships of tropical tree species in West Africa and their potential for climate reconstruction. *Glob Change Biology* 12: 1139–1150.
- Seiler C, Hutjes RWA, Kruijt B, Hickler T. 2015. The sensitivity of wet and dry tropical forests to climate change in Bolivia. *Journal of Geophysical Research: Biogeosciences* 120: 399–413.
- Sevanto S, McDowell NG, Dickman LT, Pangle R, Pockman WT. 2014. How do trees die? A test of the hydraulic failure and carbon starvation hypotheses. *Plant, Cell & Environment* 37: 153–161.
- Silvestrini RA, Soares-Filho BS, Nepstad D, Coe M, Rodrigues H, Assunção R. 2011. Simulating fire regimes in the Amazon in response to climate change and deforestation. *Ecological Applications* 21: 1573–1590.
- Sitch S, Smith B, Prentice IC, Arneth A, Bondeau A, Cramer W, Kaplan JO, Levis S, Lucht W, Sykes MT et al. 2003. Evaluation of ecosystem dynamics, plant geography and terrestrial carbon cycling in the LPJ dynamic global vegetation model. Global Change Biology 9: 161–185.
- van der Sleen P, Groenendijk P, Vlam M, Anten NP, Boom A, Bongers F, Pons TL, Terburg G, Zuidema PA. 2015. No growth stimulation of tropical trees by 150 years of CO₂ fertilization but water-use efficiency increased. *Nature Geoscience* 8: 24–28.
- Slik JW, Breman FC, Bernard C, Beek M, Cannon CH, Eichhorn KA, Sidiyasa K. 2010. Fire as a selective force in a Bornean tropical everwet forest. *Oecologia* 164: 841–849.
- Sommer B, Harrison PL, Beger M, Pandolfi JM. 2014. Trait-mediated environmental filtering drives assembly at biogeographic transition zones. *Ecology* 95: 1000–1009.
- Sperry JS, Love DM. 2015. What plant hydraulics can tell us about responses to climate-change droughts. New Phytologist 207: 14–27.
- Sperry JS, Wang Y, Wolfe BT, Mackay DS, Anderegg WRL, McDowell NG, Pockman WT. 2016. Pragmatic hydraulic theory predicts stomatal responses to climatic water deficits. New Phytologist 212: 577–589.
- Stephenson NL, van Mantgem PJ. 2005. Forest turnover rates follow global and regional patterns of productivity. *Ecology Letters* 8: 524–531.
- Stephenson NL, Van Mantgem PJ, Bunn AG, Bruner H, Harmon ME, O'Connell KB, Urban DL, Franklin JF. 2011. Causes and implications of the correlation between forest productivity and tree mortality rates. *Ecological Monographs* 81: 527–555.
- Sullivan MJ, Talbot J, Lewis SL, Phillips OL, Qie L, Begne SK, Chave J, Cuni-Sanchez A, Hubau W, Lopez-Gonzalez G et al. 2017. Diversity and carbon storage across the tropical forest biome. Scientific Reports 7: 39102.
- Thurner M, Beer C, Ciais P, Friend AD, Ito A, Kleidon A, Lomas MR, Quegan S, Rademacher TT, Schaphoff S *et al.* 2017. Evaluation of climate-related carbon turnover processes in global vegetation models for boreal and temperate forests. *Global Change Biology* 23: 3076–3091.
- Trenberth KE, Dai A, van der Schrier G, Jones PD, Barichivich J, Briffa KR, Sheffield J. 2014. Global warming and changes in drought. *Nature Climate Change* 4: 17–22.
- Van Bael SA, Aiello A, Valderrama A, Medianero E, Samaniego M, Wright SJ. 2004. General herbivore outbreak following an El Nino-related drought in a lowland Panamanian forest. *Journal of Tropical Ecology* 20: 625–633.
- Verbeeck H, Kearsley E. 2016. The importance of including lianas in global vegetation models. Proceedings of the National Academy of Sciences, USA 113: E4.
- Verheijen LM, Brovkin V, Aerts R, Bönisch G, Cornelissen JHC, Kattge J, Reich PB, Wright IJ, van Bodegom PM. 2013. Impacts of trait variation through observed trait–climate relationships on performance of an Earth system model: a conceptual analysis. *Biogeosciences* 10: 5497–5515.
- Vitousek PM, Sanford RL Jr. 1986. Nutrient cycling in moist-tropical forest. Annual Review of Ecology and Systematics 17: 137–167.
- Weng ES, Malyshev S, Lichstein JW, Farrior CE, Dybzinski R, Zhang T, Shevliakova E, Pacala SW. 2015. Scaling from individual trees to forests in an Earth system modeling framework using a mathematically tractable model of height-structured competition. *Biogeosciences* 12: 2655–2694.

- Williams M, Malhi Y, Nobre AD, Rastetter EB, Grace J, Pereira MGP. 1998. Seasonal variation in net carbon exchange and evapotranspiration in a Brazilian rain forest: a modelling analysis. *Plant, Cell & Environment* 21: 953–968.
- Williamson GB, Laurance WF, Oliveira AA, Delamônica P, Gascon C, Lovejoy TE, Pohl L. 2000. Amazonian tree mortality during the 1997 El Nino drought. *Conservation Biology* 14: 1538–1542.
- Wolfe B, Sperry JS, Kursar TA. 2016. Does leaf shedding protect stems from cavitation during seasonal droughts? A test of the hydraulic fuse hypothesis. *New Phytologist* 212: 1007–1018.
- Wright IJ, Ackerly DD, Bongers F, Harms KE, Ibarra-Manriquez G, Martinez-Ramos M, Mazer SJ, Muller-Landau HC, Paz H, Pitman NC *et al.* 2007. Relationships among ecologically important dimensions of plant trait variation in seven neotropical forests. *Annals of Botany* 99: 1003–1015.
- Wright IJ, Reich PB, Westoby M, Ackerly DD, Baruch Z, Bongers F, Cavender-Bares J, Chapin T, Cornelissen JHC, Diemer M et al. 2004. The worldwide leaf economics spectrum. *Nature* 428: 821–827.
- Wright SJ, Kitajima K, Kraft NJ, Reich PB, Wright IJ, Bunker DE, Condit R, Dalling JW, Davies SJ, Díaz S *et al.* 2010. Functional traits and the growthmortality trade-off in tropical trees. *Ecology* 91: 3664–3674.
- Wright SJ, Sun I-F, Pickering M, Fletcher CD, Chen Y-Y. 2015. Long-term changes in liana loads and tree dynamics in a Malaysian forest. *Ecology* 96: 2748– 2757.
- Wu J, Albert LP, Lopes AP, Restrepo-Coupe N, Hayek M, Wiedemann KT, Guan K, Stark SC, Christoffersen B, Prohaska N et al. 2016. Leaf development and demography explain photosynthetic seasonality in Amazon evergreen forests. Science 351: 972–976.
- Würth MK, Pelaez-Riedl S, Wright SJ, Körner C. 2005. Non-structural carbohydrate pools in a tropical forest. *Oecologia* 143: 11–24.
- Xu X, Medvigy D, Powers JS, Becknell JM, Guan K. 2016. Diversity in plant hydraulic traits explains seasonal and inter-annual variations of vegetation dynamics in seasonally dry tropical forests. *New Phytologist* 212: 80–95.
- Yanoviak SP, Gora EM, Fredley J, Bitzer PM, Muzika R-M, Carson WP. 2015. Direct effects of lightning in temperate forests: a review and preliminary survey in a hemlock–hardwood forest of the northern United States. *Canadian Journal of Forest Research* 45: 1258–1268.
- Yap SL, Davies SJ, Condit R. 2016. Dynamic response of a Philippine dipterocarp forest to typhoon disturbance. *Journal of Vegetation Science* 27: 133–143.
- Zhao J, Hartmann H, Trumbore S, Ziegler W, Zhang Y. 2013. High temperature causes negative whole-plant carbon balance under mild drought. *New Phytologist* 200: 330–339.
- Zhou L, Tian Y, Myneni RB, Ciais P, Saatchi S, Liu YY, Piao S, Chen H, Vermote EF, Song C et al. 2014. Widespread decline of Congo rainforest greenness in the past decade. Nature 509: 86–90.
- Zimmerman JK, Everham EM III, Waide RB, Lodge DJ, Taylor CM, Brokaw NVL. 1994. Responses of tree species to hurricane winds in subtropical wet forest in Puerto Rico: implications for tropical tree life histories. *Journal of Ecology* 82: 911–922.

Supporting Information

Additional Supporting Information may be found online in the Supporting Information tab for this article:

- Fig. S1 Comparison of two approaches for calculating mortality rates from inventory data reveals only negligible impacts on the final estimates.
- **Fig. S2** Representation of Fig. 2 from the main text using different metrics, such as biomass mortality.
- **Fig. S3** Representation of Fig. 3 from the main text using different metrics, such as basal area.

Fig. S4 Projected changes in atmospheric relative humidity from CMIP5 models under RCP8.5.

Fig. S5 Projected changes in precipitation from CMIP5 models under RCP8.5.

Fig. S6 Projected changes in atmospheric wind speeds from CMIP5 models under RCP8.5.

Methods S1 A review of how inventory data are converted into mortality rate estimates and the implications of differing calculations and statistics (in relation to Fig. 2 within the main text).

Methods S2 Description of methods used for Fig. 3 from the main text.

Notes S1 On the role of nutrients in moist tropical forest (MTF) mortality.

Notes S2 A potential approach to Earth system model (ESM) modeling of hydraulics.

Please note: Wiley Blackwell are not responsible for the content or functionality of any Supporting Information supplied by the authors. Any queries (other than missing material) should be directed to the *New Phytologist* Central Office.



About New Phytologist

- New Phytologist is an electronic (online-only) journal owned by the New Phytologist Trust, a **not-for-profit organization** dedicated to the promotion of plant science, facilitating projects from symposia to free access for our Tansley reviews and Tansley insights.
- Regular papers, Letters, Research reviews, Rapid reports and both Modelling/Theory and Methods papers are encouraged.
 We are committed to rapid processing, from online submission through to publication 'as ready' via Early View our average time to decision is <26 days. There are no page or colour charges and a PDF version will be provided for each article.
- The journal is available online at Wiley Online Library. Visit **www.newphytologist.com** to search the articles and register for table of contents email alerts.
- If you have any questions, do get in touch with Central Office (np-centraloffice@lancaster.ac.uk) or, if it is more convenient, our USA Office (np-usaoffice@lancaster.ac.uk)
- For submission instructions, subscription and all the latest information visit www.newphytologist.com